

Evanston Hospital | Glenbrook Hospital | Highland Park Hospital | Skokie Hospital

# Community Health Needs Assessment 2019

# Acknowledgements

The community health needs assessment (CHNA) for NorthShore University HealthSystem (NorthShore) supports the organization's mission to *"preserve and improve human life."* 

This community health needs assessment was made possible because of the commitment toward addressing the health needs in the community. Many individuals across the organization devoted time and resources to the completion of this assessment.

NorthShore would like to thank leaders from the following community organizations who participated in focus groups and interviews and provided valuable information to be used in the assessment:

- City of Evanston-Department of Health
- CJE Senior Life
- Deerfield Parent Network
- Erie Family Health Center
- Evanston Fire Department
- Evanston/Skokie School District 65
- Faith in Action
- Family Services of Glencoe
- Frisbie Senior Center
- Glenbrook South High School
- Glenview Chamber of Commerce
- Great Lakes Adaptive Sports Association
- Lake County Health Department
- McGaw YMCA

- Moraine Township
- NAMI Cook County North Suburban
- Niles Township High School District 219
- Northbrook Chamber of Commerce
- Northfield Township
- Northwest Suburban United Way
- Peer Services
- Skokie Police Department
- St. Philip Lutheran Church
- Terry Performance Group
- Tri-Con Child Care Center
- Turning Point Behavioral Health
- Village of Glenview
- Village of Skokie, Health Department

This CHNA has been facilitated by Crowe LLP ("Crowe"). Crowe is one of the largest public accounting, consulting, and technology firms in the United States. Crowe has significant healthcare experience including providing services to hundreds of large healthcare organizations across the country. For more information about Crowe's healthcare expertise visit www.crowe.com/industries/healthcare.

Written comments regarding the health needs that have been identified in the current CHNA should be directed to:

#### Hania Fuschetto

Manager, Community Relations NorthShore Glenbrook and Highland Park Hospitals hfuschetto@northshore.org (847) 480-2630 Mark Schroeder

Manager, Community Relations NorthShore Evanston and Skokie Hospitals mschroeder@northshore.org (847) 933-6004

# **Table of Contents**

Acknowledgements	. i
Executive Summary	1
How the Assessment was Conducted	3
Limitations and Information Gaps	4
Overview of NorthShore University HealthSystem	5
Community Served by NorthShore	7
Community Profile (Based on American Community Survey 2013-2017)	8
Socioeconomic Characteristics of the Community1	1
Physical Environment1	8
Health Status of the Community-Leading Health Indicators2	!1
Health Status of the Community-Health Outcomes3	3
Health Status of the Community-Mortality	6
Primary Data Assessment3	57
Community Resources	6
Prioritization of Identified Health Needs	62
Evaluation of the Impact of Actions Taken Since the Last CHNA6	9

# **Executive Summary**

NorthShore University HealthSystem (NorthShore) is an integrated healthcare delivery system headquartered in Evanston, Illinois, providing a full range of medical services through its four hospitals – Evanston, Glenbrook, Highland Park, and Skokie. NorthShore also includes a 900 physician multispecialty group practice, NorthShore Medical Group, with 130 locations in the Chicagoland area.

NorthShore desires to continue providing clinical programs and services to meet community health needs, while also pursuing continuous improvement in existing and future programs to improve the overall health of individuals in the communities it serves. As such, NorthShore has conducted a Community Health Needs Assessment (CHNA), using primary and secondary data, to ensure community benefit programs and resources are focused on significant health needs as perceived by the community at large, as well as alignment with NorthShore's mission, services and strategic priorities.

NorthShore has defined its "community" to include 51 zip codes within Lake and Cook Counties in Illinois. These zip codes represent the communities primarily served by NorthShore's four hospitals. As an integrated health care system, the four hospitals collectively serve the same communities and are jointly conducting this CHNA. Defining the CHNA community similarly to its primary service area will allow NorthShore to more effectively focus its resources to address identified significant health needs, targeting areas of greatest need and health disparities.

NorthShore obtained input from 44 leaders representing public health, major employers, public schools, social services, NorthShore leaders and the community at-large through two focus groups and one-on-one interviews.

Primary input was also obtained by conducting an online community health survey distributed to members of the community. Additionally, health needs assessments prepared by four local health departments serving the NorthShore community were also reviewed and considered.

Secondary data was assessed including:

- Demographics (population, age, sex, race)
- Socioeconomic indicators (household income, poverty, unemployment, educational attainment)
- Health access indicators
- Community health status indicators (causes of death, chronic conditions, health behaviors, etc.)
- · Availability of health care facilities and resources

Information gathered in the above steps was reviewed and analyzed to identify health issues in the community.

Based on the review and analysis by NorthShore's leadership, the following health issues were determined as priority health needs, divided into "External Factors Impacting Community Health" and "Disease Conditions", which NorthShore will address over the next three years.

#### External Factors Impacting Community Health (rank order)

- Access to Behavioral Health
- Health Literacy and Navigating the Health Care Environment
- Access and Coordination of Care (affordability, education, transportation, specialty care, cultural competency)
- Substance Abuse

#### **Disease Conditions (rank order)**

- Behavioral Health (mental health and substance abuse, psychiatry and community based services)
- Chronic Risk Factors (prevention and management of obesity, tobacco use, hypertension)
- Alzheimer's/Dementia (prevention, management, caregiver support, long-term care)
- Oral Health
- Diabetes
- Cardiovascular Disease and Stroke
- Cancer
- Lung Health
- Maternal and Child Health (infant mortality, low birth weight)

Populations of Focus (in alphabetical order)

- Caregivers
- Immigrants and refugees
- Medicaid recipients

- Older adults
- People who are uninsured or underinsured
- People with mental health issues

Opportunities for health improvement exist in each area. NorthShore will work to identify areas where NorthShore can most effectively focus its resources to have significant impact and develop an Implementation Strategy for 2020-2022.

## How the Assessment was Conducted

NorthShore conducted a community health needs assessment (CHNA) to support its mission responding to the needs in the community it serves and to comply with the Patient Protection and Affordable Care Act of 2010 and federal tax-exemption requirements. Identified health needs were prioritized in order to facilitate the effective allocation of hospital resources to respond to the identified health needs. Based on current literature and other guidance from the United States Department of the Treasury, the following steps were conducted as part of NorthShore's CHNA:

- Community benefit initiatives implemented over the course of the last three years and progress on the prior implementation strategy were evaluated.
- The "community" was defined as the 51-zip code area primarily served by NorthShore. The CHNA community was determined by geography and is inclusive of medically underserved, low-income, minority populations and people with limited English proficiency.
- Population demographics and socioeconomic characteristics of the community were gathered and assessed utilizing various third party data.
- The health status of the community was assessed by reviewing community health status indicators from multiple sources. Health indicators with significant opportunity for improvement were noted. Information on the leading causes of death and morbidity information was also analyzed.
- Community input was obtained through two focus groups and seven interviews with key stakeholders. The first focus group was conducted with members of NorthShore's community advisory committees representing twenty-eight organizations. Participants provided input on behalf of public health, medically underserved and minority populations and the community as a whole. A second focus group was conducted with leaders from NorthShore's staff representing a wide range of departments.
- Community input was also obtained through an electronic survey distributed to the community. Findings are described in Primary Data Assessment.
- Findings from community health needs assessments recently completed by the four public health departments that serve the NorthShore communities were reviewed.
- An inventory of health care facilities and other community resources potentially available to address the significant health needs identified through the CHNA was prepared.
- Identified health needs were then prioritized taking into account community perception regarding the significance of each identified need as well as the ability for NorthShore to impact overall health based on alignment with NorthShore's mission and services provided. NorthShore's leadership participated in identifying and prioritizing significant health needs.

# **Limitations and Information Gaps**

As with all data collection efforts, there are several limitations related to the assessment's research methods that should be acknowledged. Years of the most current data available differ by data source. In some instances, 2018 may be the most current year available for data, while 2010 may be the most current year for other sources. Likewise, survey data based on self-reports, such as the Behavioral Risk Factor Surveillance Survey (BRFSS), should be interpreted with particular caution. In some instances, respondents may over or under report behaviors and illnesses based on fear of social stigma or misunderstanding the question being asked.

In addition, respondents may be prone to recall bias – that is, they may attempt to answer accurately, but they remember incorrectly. In some surveys, reporting and recall bias may differ according to a risk factor or health outcome of interest. Despite these limitations, most of the self-report surveys analyzed in this CHNA, such as Behavioral Risk Factor Surveillance System, benefit from large sample sizes and repeated administrations, enabling comparison over time. Similarly, while the qualitative data collected through focus groups and the community survey for this assessment provide valuable insights, results are not statistically representative of a larger population due to nonrandom recruiting techniques and a small sample size. Data was collected at one point in time and among a limited number of individuals. Therefore, findings, while directional and descriptive, should not be interpreted as definitive.

# **Overview of NorthShore University HealthSystem**

Headquartered in Evanston, Illinois, NorthShore University HealthSystem (NorthShore) is a comprehensive, fully integrated healthcare delivery system serving the Chicago region. The system includes four hospitals: Evanston, Glenbrook, Highland Park, and Skokie. NorthShore employs more than 10,000 people and has 2,400 affiliated physicians, including a 900+ employed physician group with over 130 office locations.

NorthShore is a not-for-profit organization principally formed to provide quality healthcare services for the communities it serves. The delivery of healthcare services is provided in a wide variety of inpatient and ambulatory healthcare settings, community-wide, employing modern technology and expertise. Support for qualified patients who may not be able to pay the entire cost of their care is a part of the organization's commitment. In support of its primary mission of patient care, the organization engages in a wide range of academic activities in medical education and research.

#### **NorthShore Hospitals**

**NorthShore Evanston Hospitals** - With a history dating back to 1891, Evanston Hospital is a comprehensive acute-care facility and the nucleus of NorthShore University HealthSystem. Evanston Hospital is a leader in cardiac care, cancer care via the NorthShore Kellogg Cancer Center and a variety of surgical specialties. Evanston Hospital is also the regional center for high-risk obstetrics with the Infant Special Care Unit and the Women's Hospital offering the latest technology and a highly trained staff.

#### **Key Specialties**

- NorthShore Cardiovascular Institute
- Center for Breast Health
- Infant Special Care Unit (ISCU)
- NorthShore Kellogg Cancer Center
- Level I Trauma Center
- Primary Stroke Center
- Regional Center for High-Risk Obstetrics
- Women's Hospital

**NorthShore Glenbrook Hospital** - Established in 1977, Glenbrook Hospital is a comprehensive medical center providing advanced diagnostic and therapeutic interventions, as well as superior medical and surgical care for all specialties. In 2011, Glenbrook Hospital opened a new 25,000 square-foot Emergency Department featuring 30 private exam/treatment rooms. A more recent hospital expansion project further enhanced Glenbrook Hospital's ability to meet the healthcare needs of the growing community.

#### **Key Specialties**

- NorthShore Cardiovascular Institute
- Center for Breast Health
- Eye and Vision Center
- Gastroenterology Lab
- NorthShore Kellogg Cancer Center
- Level II Trauma Center
- NorthShore Neurological Institute
- NorthShore Orthopaedic Institute
- Primary Stroke Center
- Total Joint Replacement Center
- John and Carol Walter Center for Urological Health

**NorthShore Highland Park Hospital** - Founded in 1918, Highland Park Hospital has provided highquality healthcare to a wide range of clinical programs for the people of Lake County and beyond for over a century. The hospital is the site of the first open-heart surgery in Lake County, and continues to provide a full range of cardiac diagnosis and intervention services. Highland Park Hospital's Kellogg Cancer Center offers the most comprehensive subspecialty care for oncology patients.

#### **Key Specialties**

- Adolescent Behavioral Health
- Bariatric Center of Excellence
- NorthShore Cardiovascular Institute
- Center for Breast Health
- Center for Pelvic Health
- Gastroenterology Lab
- NorthShore Kellogg Cancer Center
- Level II Trauma Center
- Pediatric Plastic and Reconstructive Surgery
- Primary Stroke Center
- Women's Hospital

**NorthShore Skokie Hospital** - Skokie Hospital is a full-service healthcare provider offering patients access to a vast network of resources. Established in 1963, Skokie Hospital has provided high-quality healthcare for nearly five decades, and is nationally recognized for its expertise in orthopaedics and cardiac care. Skokie Hospital is in the midst of a multi-million-dollar renovation and expansion that will ensure the hospital's ability to provide the community with exceptional medical care for years to come.

#### **Key Specialties**

- Clinical and Interventional Cardiology
- Level II Trauma Center
- NorthShore Orthopaedic Institute
- Primary Stroke Center
- Total Joint Replacement Center

Through community health needs assessments, participation in local agencies, employee volunteer efforts and involvement in civic and social service organizations, NorthShore strives to identify and address health needs and outreach opportunities. Then, partnering with diverse community stakeholders, NorthShore works to develop programs and initiatives that advance NorthShore's mission "to preserve and improve human life."

# **Community Served by NorthShore**

NorthShore's patients collectively come from a large geographic area. The CHNA service area was defined based on the primary geographic area served by NorthShore which includes 51 zip codes in Lake County, northern Cook County and the north side of Chicago. The table below summarizes the cities, villages and communities included in the CHNA service area. Page 17 of this report provides a summary of the communities of highest need in the CHNA service area. As an integrated health care system, the organization continuously monitors health care activities in the CHNA service area.

# Table 1NorthShore University HealthSystemPrimary Geographic Area Served by NorthShore

Lake County		Cook County	y North Suburbs	Cook County Chicago North Side Communities		
Fort Sheridan	60037	Arlington Heights	60004, 60005	Edgewater	60660	
Grayslake	60030	Buffalo Grove	60089	Forest Glen	60646	
Gurnee	60031	Des Plaines	60016	Irving Park	60641	
Highland Park	60035	Evanston	60201, 60202, 60203	North Park	60659	
Highwood	60040	Glencoe	60022	Norwood Park	60631	
Lake Bluff	60044	Glenview	60025, 60026	Ravenswood	60625	
Lake Forest	60045	Golf	60029	Rogers Park	60626	
Libertyville	60048	Kenilworth	60043	Uptown	60640	
Lincolnshire	60069	Lincolnwood	60712	West Ridge	60645	
Long Grove	60047	Morton Grove	60053			
Mundelein	60060	Mount Prospect	60056			
North Chicago	60064	Niles	60714			
Round Lake	60073	Northbrook/Techny	60062, 60065, 60082			
Vernon Hills	60061	Prospect Heights	60070			
Waukegan	60085, 60087	Skokie	60076, 60077			
Zion	60099	Wheeling	60090			
		Wilmette	60091			
		Winnetka	60093			

## **Community Profile** (Based on American Community Survey 2013-2017)

The U.S. Bureau of Census has compiled population and demographic data. Table 2 below shows the total population of the community. In 2017, the largest age group of the CHNA community population was between the ages of 35 and 54 at 27.6%.

In general, healthcare needs increase as age increases. The elderly (Age 65+) population represented 14.8% of the CHNA community.

Population by Age and Gender								
	Age 0-17	Age 18-34	Age 35-54	Age 55-64	Age 65+	Total	Male	Female
NorthShore CHNA Community	361,062	355,298	440,750	205,378	236,710	1,599,198	787,882	811,316
Cook County	1,173,775	1,339,462	1,385,212	631,546	708,546	5,238,541	2,540,704	2,697,837
Lake County	176,654	149,838	195,927	92,192	89,865	704,476	351,847	352,629
Illinois	2,958,997	3,011,550	3,400,688	1,635,359	1,847,932	12,854,526	6,312,600	6,541,926
United States	73,601,279	75,175,657	83,747,562	40,747,520	47,732,389	321,004,407	158,018,753	162,985,654

Table 2
NorthShore University HealthSystem
Population by Age and Gender

	Age 0-17	Age 18-34	Age 35-54	Age 55-64	Age 65+	Total	Male	Female
NorthShore CHNA Community	22.6%	22.2%	27.6%	12.8%	14.8%	100.0%	49.3%	50.7%
Cook County	22.4%	25.6%	26.4%	12.1%	13.5%	100.0%	48.5%	51.5%
Lake County	25.0%	21.3%	27.8%	13.1%	12.8%	100.0%	49.9%	50.1%
llinois	23.0%	23.4%	26.5%	12.7%	14.4%	100.0%	49.1%	50.9%
Jnited States	22.9%	23.4%	26.1%	12.7%	14.9%	100.0%	49.2%	50.8%

Data Source: US Census Bureau, American Community Survey. 2013-17. Source geography: Tract

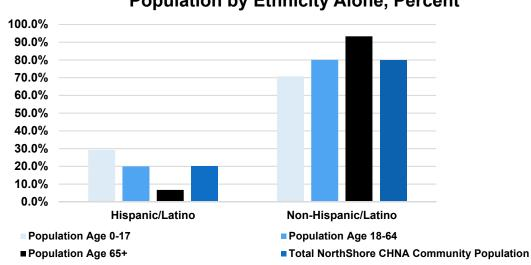
While the relative age of the population can impact community health needs, so can the ethnicity and race of a population. The following table shows the population by ethnicity and race illustrating the Hispanic versus non-Hispanic residents. The white non-Hispanic population makes up 58.1% of the population, with Hispanic population accounting for 20.1%, Asian non-Hispanic accounting for 11.9%, black non-Hispanic 7.2%, and all others at less than 3%.

# Table 3 NorthShore University HealthSystem Population by Ethnicity and Race

		Percentage						
	Total Population	White Non-Hispanic	Black Non-Hispanic	Asian Non-Hispanic	Hispanic	All Others		
NorthShore CHNA Community	1,599,198	58.1%	7.2%	11.9%	20.1%	2.7%		
Cook County	5,238,541	42.7%	23.4%	6.9%	25.1%	1.9%		
Lake County	704,476	62.8%	6.6%	7.1%	21.1%	2.3%		
Illinois	12,854,526	61.9%	14.1%	5.2%	16.8%	2.1%		
United States	321,004,407	61.5%	12.3%	5.3%	17.6%	3.4%		

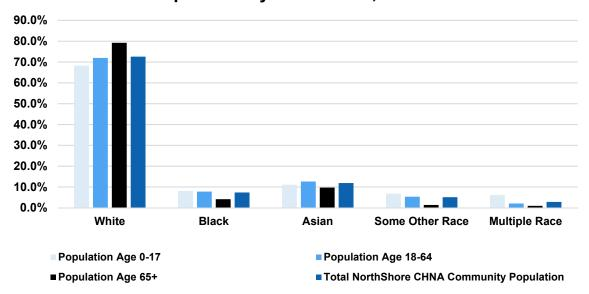
Data Source: US Census Bureau, American Community Survey. 2013-17. Source geography: Tract

The population under age 18 is more ethnically and racially diverse compared to other age categories as illustrated below.



NorthShore CHNA Community Population by Ethnicity Alone, Percent

### NorthShore CHNA Community Population by Race Alone, Percent



#### Population with a Disability

This indicator reports the percentage of the total civilian non-institutionalized population with a disability. This indicator is relevant because disabled individuals comprise a vulnerable population that requires targeted services and outreach by providers. Nearly 50% of the population with a disability are age 65+.

#### Table 4 NorthShore University HealthSystem Population with a Disability

	Age 0-17	Age 18-64	Age 65+	Total Population with a Disability	Total Population (For Whom Disability Status is Determined)	Percent Population with a Disability
NorthShore CHNA Community	9,429	66,930	75,653	152,012	1,581,009	9.6%
Cook County	33,683	261,997	239,948	535,628	5,192,360	10.3%
Lake County	5,130	29,058	25,739	59,927	689,014	8.7%
Illinois	98,040	680,678	610,109	1,388,827	12,674,162	11.0%
United States	3,054,559	20,276,199	16,461,324	39,792,082	316,027,641	12.6%

Data Source: US Census Bureau, American Community Survey. 2013-17. Source geography: Tract

#### **Population in Limited English Households**

The percentage of the population aged 5 and older living in Limited English speaking households is reported in Table 5 below. There are over 130,000 persons living in Limited English households in the NorthShore community. This indicator is significant as it identifies households and populations that may need English-language assistance.

#### Table 5 NorthShore University HealthSystem Population in Limited English Households

	Total Population Age 5+	Linguistically Isolated Population	Percent Linguistically Isolated Population
NorthShore CHNA Community	1,501,134	130,085	8.7%
Cook County	4,906,004	350,840	7.2%
Lake County	662,672	31,203	4.7%
Illinois	12,068,966	528,427	4.4%
United States	301,150,892	13,323,495	4.4%

Data Source: US Census Bureau, American Community Survey. 2013-17. Source geography: Tract

# **Socioeconomic Characteristics of the Community**

The socioeconomic characteristics of a geographic area influence the way residents access health care services and perceive the need for health care services within society. The economic status of an area may be assessed by examining multiple variables within the community. Those variables also have an impact on community health, including household income and poverty, employment, uninsured population and educational attainment for the community. These standard measures will be used to compare the socioeconomic status of the community to the state of Illinois as well as the United States.

#### **Household Income and Poverty**

Table 6 presents household income statistics for the CHNA community. Average household income for the CHNA community exceeds state and national rates. Average household income for the NorthShore CHNA Community is slightly over \$106,000. The percentage of the NorthShore CHNA community below 100% Federal Poverty Level ("FPL") is 11.0% which is favorable to state and national averages. However, there are large disparities in income among the segments of the CHNA community. Sectors in North Chicago, Waukegan and Chicago North communities have the highest poverty levels.

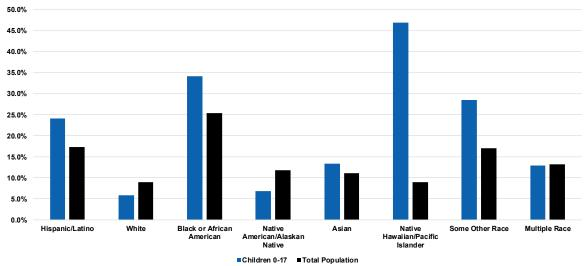
Within the NorthShore community, 143,489 public school students, or 36.1%, are eligible for Free/Reduced Price lunches out of 397,741 total students enrolled. This indicator is relevant because it assesses populations which are more likely to have multiple health access, health status, and social support needs. Additionally, when combined with poverty data, providers can use this measure to identify gaps in eligibility and enrollment

Table 6
NorthShore University HealthSystem
Household Income and Poverty

	Average Household Income	Percentage of Population Living below 100% Federal Poverty Level	n Percentage of Population under Age 18 in Poverty	Percentage of Children Eligible for Free/Reduced Price Lunch
NorthShore CHNA Community	\$ 106,284	11.0%	14.2%	36.1%
Cook County	86,872	15.9%	23.0%	65.0%
Lake County	119,022	8.5%	11.5%	29.5%
Illinois	85,262	13.5%	18.9%	49.9%
United States	81,283	14.6%	20.3%	52.6%

Data Source: US Census Bureau, American Community Survey. 2013-17. Source geography: Tract and National Center for Education Statistics, NCES -Common Core of Data. 2015-2016: Address

Poverty is a key driver of health status and is relevant because poverty creates barriers to access, including health services, healthy food choices and other factors that contribute to poor health. Poverty rates are higher for children in almost all ethnicities and races and the highest rates are among Native Hawaiian/Pacific Islanders, African Americans and Hispanics.



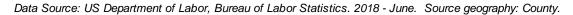
#### NorthShore CHNA Community Persons in Poverty by Ethnicity/Race, Percent

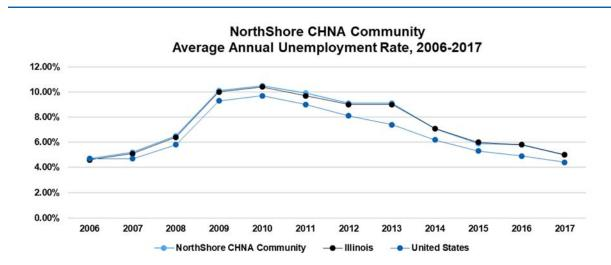
#### **Unemployment Rate**

The unemployment rate increased significantly in 2009 when the community sustained tremendous unemployment; however, it has since improved. Historically, the CHNA community and Illinois have had higher rates of unemployment than the national average.

Table 7
NorthShore University HealthSystem
Unemployment Rate

	Labor	Number	Number	Unemployment
	Force	Employed	Unemployed	Rate
NorthShore CHNA Community	832,470	782,867	49,603	6.0%
Cook County	2,653,922	2,534,705	119,217	4.5%
Lake County	384,552	368,436	16,116	4.2%
Illinois	6,559,734	6,264,990	294,744	4.5%
United States	164,383,283	157,469,839	6,913,444	4.2%





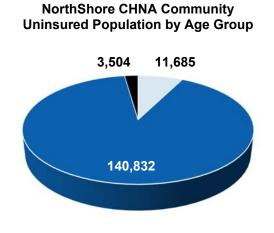
#### **Uninsured Population**

Table 8 reports the percentage of the total civilian noninstitutionalized population without health insurance. The uninsured population is relevant because lack of insurance is a primary barrier to health care access, including regular primary care, specialty care and other health services that contribute to poor health status. Within the NorthShore CHNA community, 156,021 persons are uninsured.

#### Table 8 NorthShore University HealthSystem Uninsured Population

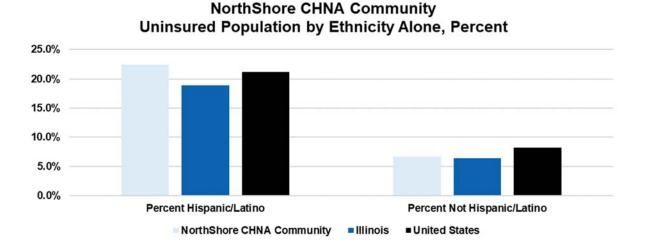
	Total Population (For Whom Insurance Status is Determined)	Total Uninsured Population	Percent Uninsured Population
NorthShore CHNA Community	1,581,009	156,021	9.9%
Cook County	5,192,360	575,368	11.1%
Lake County	689,014	55,546	8.1%
Illinois	12,674,162	1,079,822	8.5%
United States	316,027,641	33,177,146	10.5%

Data Source: US Census Bureau, American Community Survey. 2013-17. Source geography: Tract

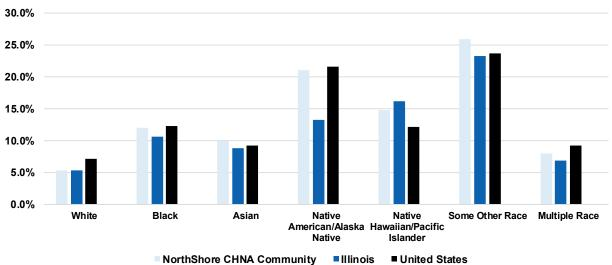


Age 0-17 • Age 18-64 • Age 65+

The percentage of uninsured population varies by race and ethnicity. One of the highest percentages of uninsured individuals for the NorthShore CHNA community is among the Hispanic/Latino where 22.4% of Hispanic/Latino individuals are uninsured. Native American/Alaskan Native, Native Hawaiian/Pacific Islander have uninsured rates of 21.0% and 14.8% respectively.



NorthShore CHNA Community Uninsured Population by Race Alone, Percent



#### **Educational Attainment**

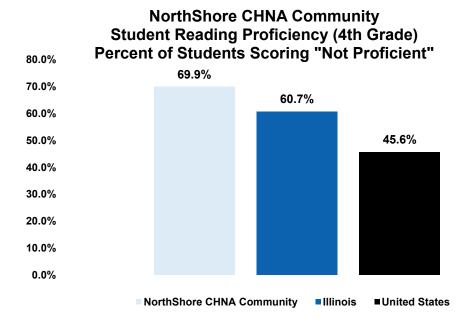
Linkages exist between education, economy and quality of life. Education often plays a key role in career success and economic self-sufficiency. Nearly 48% of the CHNA community, over 25 years old, have bachelor's degrees or higher. However, within the CHNA community there are 117,767 persons aged 25 and older without a high school diploma (or equivalency) or higher. This represents 10.7% of the total population aged 25 and older and affects household income levels, insured population and levels of insurance coverage of the community.

#### Table 9 NorthShore University HealthSystem Educational Attainment

	Total Population Age 25+	Population Age 25+ with No High School Diploma	Percent Population Age 25+ with No High School Diploma	Percent Population Age 25+ with Bachelor's Degree or Higher
NorthShore CHNA Community	1,104,202	117,767	10.7%	47.8%
Cook County	3,578,782	494,411	13.8%	37.2%
Lake County	455,774	44,378	9.7%	44.2%
Illinois	8,666,079	991,424	11.4%	33.5%
United States	216,271,644	27,437,114	12.7%	30.9%

Data Source: US Census Bureau, American Community Survey. 2013-17. Source geography: Tract

The inability to read English well is linked to poverty, unemployment, and barriers to healthcare access, communication with providers and healthy literacy. Within NorthShore's CHNA community, the percentage of students in fourth grade whose reading skills tested below the "proficient" level for the English Language Arts portion of the Illinois standardized test was 69.9% or roughly 4,400 students.



#### **Community Need Index for the CHNA Community**

The nation's first standardized Community Need Index ("CNI") was jointly developed by Dignity Health and Truven Health in 2014 to assist in the process of gathering vital socio-economic factors in the community. The CNI is strongly linked to variations in community health care needs and is a strong indicator of a community's demand for various health care services. The CNI score is an average of five different barrier scores that measure socioeconomic indicators of each community:

#### **Income Barrier**

- Percentage of households below poverty line, with head of household age 65 or older
- Percentage of families with children age 0-17 below poverty line
- Percentage of single female-headed families with children age 0-17 below poverty line

#### **Cultural Barrier**

- Percentage of population that is minority (including Hispanic ethnicity)
- Percentage of population over age 5 that speaks English poorly or not at all

#### **Education Barrier**

• Percentage of population over age 25 without a high school diploma

#### **Insurance Barrier**

- Percentage of population in the labor force, age 16 or older, without employment
- Percentage of population without health insurance

#### **Housing Barrier**

• Percentage of households renting their home

Based on the demographic and economic statistics listed above, the CNI provides a score for every populated zip code in the United States on a scale of 1.0 to 5.0. A score of 1.0 indicates a zip code with the least need, while a score of 5.0 represents a zip code with the most need.

Table 11 summarizes the CNI for zip codes within CHNA Community. Within the CHNA community for NorthShore, CNI scores indicate needs are greatest in the zip codes below where nearly 605,000 persons reside.

# Table 10NorthShore University HealthSystemZip Codes with Community Need Index Greater than 3.5

Lake County		_ Cook Cou	nty North Suburbs		nty Chicago North Communities
Highwood	60040	Skokie	60077	Edgewater	60660
North Chicago	60064	Wheeling	60090	Irving Park	60641
Waukegan	60085, 60087			North Park	60659
Zion	60099			Ravenswood	60625
				Rogers Park	60626
				Uptown	60640
				West Ridge	60645

Zip Code	CNI Score	City	County
60064	4.8	North Chicago	Lake
60085	4.4	Waukegan	Lake
60659	4.2	North Park	Cook
60641	4.2	Irving Park	Cook
60640	4.2	Uptown	Cook
60660	4.2	Edgewater	Cook
60626	4.0	Rogers Park	Cook
60645	4.0	West Ridge	Cook
60625	4.0	Ravenswood	Cook
60099	4.0	Zion	Lake
60087	3.8	Waukegan	Lake
60077	3.6	Skokie	Cook
60040	3.6	Highwood	Lake
60090	3.4	Wheeling	Cook
60070	3.2	Prospect Heights	Cook
60714	3.2	Niles	Cook
60202	3.2	Evanston	Cook
60016	3.2	Des Plaines	Cook
60073	3.2	Round Lake	Lake
60076	3.0	Skokie	Cook
60201	2.8	Evanston	Cook
60056	2.6	Mount Prospect	Cook
60646	2.6	Forest Glen	Cook
60053	2.4	Morton Grove	Cook
60026	2.4	Glenview	Cook
60005	2.4	Arlington Heights	Cook
60037	2.4	Fort Sheridan	Lake
60060	2.4	Mundelein	Lake
60631	2.2	Norwood Park	Cook
60004	2.2	Arlington Heights	Cook
60030	2.2	Grayslake	Lake
60061	2.2	Vernon Hills	Lake
60712	2.0	Lincolnwood	Cook
60031	2.0	Gurnee	Lake
60044	2.0	Lake Bluff	Lake
60069	2.0	Lincolnshire	Lake
60089	1.8	Buffalo Grove	Lake
60062	1.8	Northbrook/Techny	Cook
60025	1.8	Glenview	Cook
60035	1.8	Highland Park	Lake
60091	1.6	Wilmette	Cook
60022	1.6	Glencoe	Cook
60203	1.6	Evanston	Cook
60048	1.6	Libertyville	Lake
60093	1.4	Winnetka	Cook
60029	1.4	Golf	Cook
60045	1.4	Lake Forest	Lake
60047	1.4	Long Grove	Lake
60043	1	Kenilworth	Cook

# Table 11NorthShore University HealthSystemCommunity Need Index by Zip Code

#### ©2019 Truven Health Analytics Inc

2018 Demographic Data, The Nielsen Company

2018 Poverty Data, The Nielsen Company

2018 Insurance Coverage Estimates, Truven Health Analytics

Data Sources:

# **Physical Environment**

#### **Air Quality**

The percentage of days with particulate matter 2.5 levels above the National Ambient Air Quality Standard (35 micrograms per cubic meter) per year is reported below. This indicator is relevant because poor air quality contributes to respiratory issues and overall poor health. The percentage of days exceeding standards for the NorthShore community is unfavorable to state and national percentages with Cook County having rates nearly seven times the national rate.

	Average Daily Ambient Particulate Matter 2.5	Number of Days Exceeding Emissions Standards	Percentage of Days Exceeding Standards, Pop. Adjusted Average
NorthShore CHNA Community	10.4	1.9	0.5%
Cook County	11.8	2.9	0.7%
Lake County	10.6	0.7	0.2%
Illinois	11.1	1.5	0.4%
United States	9.1	0.3	0.1%

Data Source: Centers for Disease Control and Prevention, National Environmental Public Health Tracking Network. 2012. Source geography: Tract

#### Food Environment – Fast Food Restaurants

This indicator reports the number of fast food restaurants per 100,000 population. Fast food restaurants are defined as limited-service establishments primarily engaged in providing food services (except snack and non-alcoholic beverage bars) where patrons generally order or select items and pay before eating. This indicator is relevant because it provides a measure of healthy food access and environmental influences on dietary behaviors. Rates for the NorthShore community are favorable to state and national rates.

	Total Population	Number of Establishments	Establishments, Rate per 100,000 Population
NorthShore CHNA Community	1,580,505	1,367	74.9
Cook County	5,194,675	4,642	89.3
Lake County	703,462	567	80.6
Illinois	12,830,632	10,145	79.0
United States	308,745,538	237,922	77.0

Data Source: US Census Bureau, County Business Patterns. Additional data analysis by CARES. 2016. Source geography: ZCTA

#### Food Environment – Grocery Stores

This indicator reports the number of grocery stores per 100,000 population. Grocery stores are defined as supermarkets and smaller grocery stores primarily engaged in retailing a general line of food, such as canned and frozen foods, fresh fruits and vegetables, and fresh and prepared meats, fish, and poultry. Included are delicatessen-type establishments. Convenience stores and large general merchandise stores that also retail food, such as supercenters and warehouse club stores are excluded. This indicator is relevant because it provides a measure of healthy food access and environmental influences on dietary behaviors. The rate for grocery stores per 100,000 population for the NorthShore CHNA community is favorable to state and national rates. However, Lake County has fewer establishments per 100,000 population than Illinois and the United States.

	Total Population	Number of Establishments	Establishments, Rate per 100,000 Population
NorthShore CHNA Community	1,580,505	382	24.2
Cook County	5,194,675	1,465	28.2
Lake County	703,462	117	16.6
Illinois	12,830,632	2,770	21.5
United States	308,745,538	65,399	21.1

Data Source: US Census Bureau, County Business Patterns. Additional data analysis by CARES. 2016. Source geography: ZCTA

#### Food Environment – Supplemental Nutrition Assistance Program (SNAP) Authorized Food Stores

This indicator reports the number of SNAP-authorized food stores as a rate per 10,000 population. SNAP-authorized stores include grocery stores as well as supercenters, specialty food stores, and convenience stores that are authorized to accept SNAP benefits. The rate of SNAP-authorized retailers per 10,000 population is slightly lower for the NorthShore community compared to state and national rates.

	Total Population	Total SNAP- Authorized Retailers	SNAP-Authorized Retailers, Rate per 10,000 Population
NorthShore CHNA Community	1,580,505	891	5.6
Cook County	5,194,675	3,606	6.9
Lake County	703,462	373	5.3
Illinois	12,830,632	9,223	7.1
United States	312,411,142	257,596	8.2

Data Source: US Department of Agriculture, Food and Nutrition Service, USDA - SNAP Retailer Locator. Additional data analysis by CARES. 2017. Source geography: Tract

#### Housing – Housing Cost Burden

This indicator reports the percentage of the households where housing costs exceed 30% of total household income. This indicator provides information on the cost of monthly housing expenses for owners and renters. NorthShore's community has a higher percentage of cost-burdened households compared to state and national percentages with almost 213,000 households in the community having housing costs exceeding 30% of income.

	Total Households	Cost Burdened Households (Housing Costs Exceed 30% of Income)	Percentage of Cost Burdened Households
NorthShore CHNA Community	595,402	212,808	35.7%
Cook County	1,956,561	749,803	38.3%
Lake County	244,523	78,528	32.1%
Illinois	4,818,452	1,533,754	31.8%
United States	118,825,921	38,077,410	32.0%

Data Source: US Census Bureau, American Community Survey. 2013-17. Source geography: Tract

#### Housing – Substandard Housing

This indicator reports the number and percentage of owner/renter-occupied housing units having at least one of the following conditions: 1) lacking complete plumbing facilities, 2) lacking complete kitchen facilities, 3) with 1.01 or more occupants per room, 4) selected monthly owner costs as a percentage of household income greater than 30%, and 5) gross rent as a percentage of household income greater than 30%. Selected conditions provide information in assessing the quality of the housing inventory and its occupants.

This data is used to easily identify homes where the quality of living and housing can be considered substandard. Percentages of substandard housing in Lake County are consistent with state and national percentages. However, Cook County has a significantly higher percentage of substandard housing compared to state and national percentages.

	Total Occupied Housing Units	Occupied Housing Units with One or More Substandard Conditions	Percent Occupied Housing Units with One or More Substandard Conditions
NorthShore CHNA Community	595,402	217,231	36.5%
Cook County	1,956,561	765,626	39.1%
Lake County	244,523	79,848	32.7%
Illinois	4,818,452	1,557,144	32.3%
United States	118,825,921	39,200,876	33.0%

Data Source: US Census Bureau, American Community Survey. 2013-17. Source geography: Tract

# Health Status of the Community-Leading Health Indicators

Healthy People 2020 provides a comprehensive set of 10-year, national goals and objectives for improving the health of all Americans. Healthy People 2020 contains 42 topic areas with more than 1,200 objectives. A smaller set of Healthy People 2020 objectives, called Leading Health Indicators (LHIs), are reported below to communicate high-priority health issues. When available, indicators are reported for NorthShore's 51-county CHNA community. In some cases, aggregated data is not available for the 51-county CHNA community and is only reported at the county level for Cook and Lake Counties.

### **Access to Health Services**

#### Access to Primary Care

This indicator reports the number of primary care physicians per 100,000 population. Doctors classified as "primary care physicians" by the American Medical Association (AMA) include the following specialties: General Family Medicine, General Practice, General Internal Medicine, and General Pediatrics. Physicians age 75 and older and physicians practicing sub-specialties within the listed specialties are excluded. As reported in the table below, the number of primary care physicians per 100,000 population for the NorthShore community is favorable to state and national rates.

	Total Population, 2014	Primary Care Physicians, 2014	Primary Care Physicians, Rate per 100,000 Pop.
NorthShore CHNA Community	1,592,393	1,946	122.2
Cook County	5,246,456	6,464	123.2
Lake County	705,186	848	120.2
Illinois	12,880,580	12,477	96.9
United States	318,857,056	279,871	87.8

Data Source: US Department of Health & Human Services, Health Resources and Services Administration, Area Health Resource File. 2014. Source geography: County

#### **Preventable Hospital Events**

This indicator reports the discharge rate (per 1,000 Medicare enrollees) for conditions that are ambulatory care sensitive ("ACS"). ACS conditions include pneumonia, dehydration, asthma, diabetes, and other conditions which could have been prevented if adequate primary care resources were available and accessed by those patients. The discharge rate for ACS conditions is favorable to state and national averages for the NorthShore community.

	Total Medicare / Part A Enrollees	Ambulatory Care Sensitive Condition Hospital Discharges	Ambulatory Care Sensitive Condition Discharge Rate
NorthShore CHNA Community	127,010	6,131	48.3
Cook County	345,293	16,574	48.0
Lake County	58,719	2,866	48.8
Illinois	985,698	53,973	54.8
United States	22,488,201	1,112,019	49.4

Data Source: Dartmouth College Institute for Health Policy & Clinical Practice, Dartmouth Atlas of Health Care. 2015. Source geography: County

## **Clinical Preventive Services**

#### **Prevention Mammogram**

This indicator reports the percentage of female Medicare enrollees, age 67-69, who have received one or more mammograms in the past two years. The percentage of female Medicare enrollees with a mammogram in the last two years for the NorthShore community is favorable to state and national percentages.

	Total Medicare Enrollees	Female Medicare Enrollees Age 67-69	Female Medicare Enrollees with Mammogram in Past 2 Years	Percent Female Medicare Enrollees with Mammogram in Past 2 Years
NorthShore CHNA Community	153,785	13,582	8,882	65.4%
Cook County	417,290	35,629	22,842	64.1%
Lake County	71,368	6,721	4,552	67.7%
Illinois	1,210,320	108,916	70,923	65.1%
United States	26,937,083	2,544,732	1,607,329	63.2%

Data Source: Dartmouth College Institute for Health Policy & Clinical Practice, Dartmouth Atlas of Health Care. 2015. Source geography: County

#### **Colorectal Cancer Screening**

This indicator reports the percentage of persons (Ages 50+) who have ever had a sigmoidoscopy or colonoscopy. Rates for colorectal cancer screenings are favorable for Cook and Lake Counties compared to state and national rates.

	Percentage of Persons (Ages 50+) who have had Colorectal Cancer Screening
NorthShore CHNA Community	Not Available
Cook County	67.4%
Lake County	72.1%
Illinois	65.0%
United States	66.2%

Data Source: 2014 Illinois BRFSS, Illinois Department of Health.

#### **Prostate Cancer Screening**

A Prostate-Specific Antigen test, also called a PSA test, is a blood test used to check men for prostate cancer. This indicator reports the percentage of men who have ever had a PSA test. Rates for prostate cancer screenings for Cook and Lake Counties are consistent with rates for the State of Illinois and the United States.

	Percentage of men who have had a PSA test
NorthShore CHNA Community	Not Available
Cook County	56.6%
Lake County	51.7%
Illinois	54.2%
United States	57.2%

Data Source: 2014 Illinois BRFSS, Illinois Department of Health.

#### **Diabetes Management**

This indicator reports the percentage of diabetic Medicare patients who have had a hemoglobin A1c (hA1c) test, a blood test that measures blood sugar levels, administered by a health care professional in the past year. In NorthShore's community, 13,063 Medicare enrollees with diabetes have had an annual exam out of 15,246 Medicare enrollees in the report area with diabetes, or 85.7%.

	Total Medicare Enrollees	Medicare Enrollees with Diabetes	Medicare Enrollees with Diabetes with Annual Exam	Percent Medicare Enrollees with Diabetes with Annual Exam
NorthShore CHNA Community	153,785	15,246	13,063	85.7%
Cook County	417,290	42,545	36,046	84.7%
Lake County	71,368	6,675	5,859	87.8%
Illinois	1,210,320	129,125	111,696	86.5%
United States	26,937,083	2,919,457	2,501,671	85.7%

Data Source: Dartmouth College Institute for Health Policy & Clinical Practice, Dartmouth Atlas of Health Care. 2015. Source geography: Count

## **Environmental Quality**

#### **Asthma Prevalence**

This indicator reports the percentage of adults age 18 and older who self-report that they have ever been told by a doctor, nurse, or other health professional that they have asthma. The percentages of adults with asthma for the counties in the NorthShore CHNA community are slightly higher than state and national percentages.

	Survey Population (Adults Age 18+)	Total Adults with Asthma	Percent Adults with Asthma
NorthShore CHNA Community	Not Available	Not Available	Not Available
Cook County	3,293,831	448,433	13.6%
Lake County	448,484	61,896	13.8%
Illinois	9,701,927	1,265,744	13.0%
United States	237,197,465	31,697,608	13.4%

Data Source: Centers for Disease Control and Prevention, Behavioral Risk Factor Surveillance System. Additional data analysis by CARES. 2011-12. Source geography: County

## **Injury and Violence**

#### Homicides

This indicator reports the rate of death due to assault (homicide) per 100,000 population. Figures are reported as crude rates, and as rates age-adjusted to year 2000 standard. The homicide rate is very different for the two counties primarily served by NorthShore with Lake County having a favorable rate compared to state and national rates and Cook County having a rate that is more than double the national rate.

	Total Population	Average Annual Deaths, 2010-2014	Crude Death Rate Per 100,000 Pop.	Age-Adjusted Death Rate Per 100,000 Pop.
NorthShore CHNA Community	Not Available	Not Available	Not Available	Not Available
Cook County	5,232,044	637	12.2	12.1
Lake County	703,456	20	2.8	3.1
Illinois	12,859,901	887	6.9	7.0
United States	318,689,254	17,167	5.4	5.5

Data Source: Centers for Disease Control and Prevention, National Vital Statistics System. Accessed via CDC WONDER. 2012-16. Source geography: County

#### **Unintentional Injuries – Mortality**

This indicator reports the rate of death due to unintentional injury (accident) per 100,000 population. Figures are reported as crude rates, and as rates age-adjusted to year 2000 standard. This indicator is relevant because accidents are a leading cause of death in the U.S. The death rates due to unintentional injuries for the Cook and Lake Counties are favorable to state and national rates.

	Total Population	Average Annual Deaths, 2010-2014	Crude Death Rate Per 100,000 Pop.	Age-Adjusted Death Rate Per 100,000 Pop.
NorthShore CHNA Community	Not Available	Not Available	Not Available	Not Available
Cook County	5,232,044	1,620	31.0	29.8
Lake County	703,456	191	27.1	27.8
Illinois	12,859,901	4,800	37.3	35.7
United States	318,689,254	140,444	44.1	41.9

Data Source: Centers for Disease Control and Prevention, National Vital Statistics System. Accessed via CDC WONDER. 2012-16. Source geography: County

### Maternal, Infant and Child Health

#### **Infant Mortality**

This indicator reports the rate of deaths to infants less than one year of age per 1,000 births. This indicator is relevant because high rates of infant mortality indicate the existence of broader issues pertaining to access to care and maternal and child health. The rate of infant mortality for Cook County is unfavorable to the state and national rates, while the rate for Lake County is favorable to the state and national rates.

	Total Births	Total Infant Deaths	Infant Mortality Rate Per 1,000 Births
NorthShore CHNA Community	Not Available	Not Available	Not Available
Cook County	382,780	2,833	7.4
Lake County	47,080	259	5.5
Illinois	879,035	6,065	6.9
United States	20,913,535	136,369	6.5

Data Source: US Department of Health & Human Services, Health Resources and Services Administration, Area Health Resource File. 2006-10. Source geography: County

#### Low Birth Weight

This indicator reports the percentage of total births that are considered low birth weight (under 2500g). This indicator is relevant because low birth weight infants are at high risk for health problems. This indicator can also highlight the existence of health disparities. Over 50,000 infants are born with low birth weight in Cook County.

	Total Live Births	Low Birth Weight (Under 2500g)	Low Weight Births, Percent of Total
NorthShore CHNA Community	Not Available	Not Available	Not Available
Cook County	552,958	50,319	9.1%
Lake County	68,894	5,236	7.6%
Illinois	1,251,656	105,139	8.4%
United States	29,300,495	2,402,641	8.2%

Data Source: US Department of Health & Human Services. Health Indicators Warehouse. Centers for Disease Control and Prevention, National Vital Statistics System, CDC Wonder. 2006-12. Source geography: County

### **Mental Health**

#### Suicides

This indicator reports the rate of death due to intentional self-harm (suicide) per 100,000 population. Figures are reported as crude rates, and as rates age-adjusted to year 2000 standard. Suicide rates for Cook and Lake Counties are lower than state and national rates.

NorthShore CHNA Community	Total Population Not Available	Average Annual Deaths, 2010-2014 Not Available	Crude Death Rate (Per 100,000 Pop.) Not Available	Age-Adjusted Death Rate (Per 100,000 Pop.) Not Available
Cook County	5,232,044	442	8.4	8.1
Lake County	703,456	68	9.7	9.5
Illinois	12,859,901	1,358	10.6	10.3
United States	318,689,254	42,747	13.4	13.0

Data Source: Centers for Disease Control and Prevention, National Vital Statistics System. Accessed via CDC WONDER. 2012-16. Source geography: County

#### **Mental Health Providers Ratio**

The ratio of the population to mental health providers is reported below. Mental health providers are defined as psychiatrists, psychologists, licensed clinical social workers, counselors, marriage and family therapists, and mental health providers that treat alcohol and other drug abuse, as well as advanced practice nurses specializing in mental health care. The ratio reported below represents the number of individuals served by one mental health provider in a county. Cook and Lake Counties have a favorable ratio of mental health providers compared to the Illinois ratio.

	Ratio of Population to Mental Health Providers
NorthShore CHNA Community	Not Available
Cook County	410:1
Lake County	440:1
Illinois	530:1
Top U.S. Performers	330:1

Data Source: University of Wisconsin Population Health Institute 2018 County Health Rankings

## **Nutrition, Physical Activity and Obesity**

#### Food Environment – Food Desert Census Tracts

This indicator reports the number of neighborhoods in the report area that are within food deserts. A food desert is a geographic area where affordable and nutritious food is hard to obtain, particularly for those without an automobile. Slightly over 25% of total census tracts in the NorthShore CHNA community are designated as food desert census tracts with approximately 452,000 individuals living in food deserts.

	Total Population, 2010	Food Desert Census Tracts	Food Desert Population
NorthShore CHNA Community	1,580,505	94	452,413
Cook County	5,194,675	168	851,861
Lake County	703,462	95	456,477
Illinois	12,830,632	994	4,679,620
United States	308,745,538	27,527	129,885,212

Data Source: US Department of Agriculture, Economic Research Service, USDA - Food Access Research Atlas. 2015.

#### **Physical Inactivity**

Physical inactivity is relevant because current behaviors are determinants of future health and well-being and this indicator may be linked to significant health issues, such as obesity and poor cardiovascular health. Percentages reported for Cook and Lake Counties are consistent with state and national percentages.

	Total Population Age 20+	Population with no Leisure Time Physical Activity	Percent Population with no Leisure Time Physical Activity
NorthShore CHNA Community	Not Available	Not Available	Not Available
Cook County	3,914,769	814,272	20.5%
Lake County	504,447	95,845	18.5%
Illinois	9,535,048	2,049,168	20.9%
United States	238,798,321	52,960,511	21.6%

Data Source: Centers for Disease Control and Prevention, National Center for Chronic Disease Prevention and Health Promotion. 2015. Source

#### Obesity

Excess weight may indicate an unhealthy lifestyle and puts individuals at risk for health issues. Over 1,200,000 adults 20 years of age and older self-report that they have a Body Mass Index (BMI) greater than 30.0 (obese) in the Cook and Lake Counties.

	Total Population Age 20+	Adults with BMI > 30.0 (Obese)	Percent Adults with BMI > 30.0 (Obese)
NorthShore CHNA Community	Not Available	Not Available	Not Available
Cook County	3,928,996	1,076,545	27.2%
Lake County	504,956	127,249	24.7%
Illinois	9,553,207	2,742,258	28.4%
United States	238,842,519	67,983,276	28.3%

Data Source: Centers for Disease Control and Prevention, National Center for Chronic Disease Prevention and Health Promotion. 2015. Source geography: County

### **Oral Health**

#### Access to Dentists

This indicator reports the number of dentists per 100,000 population. This indicator includes all dentists - qualified as having a doctorate in dental surgery (D.D.S.) or dental medicine (D.M.D.), who are licensed by the state to practice dentistry and who are practicing within the scope of that license. The rate for dentists to total population is significantly higher for NorthShore's community compared to state and national rates.

	Total Population, 2015	Dentists, 2015	Dentists, Rate Per 100,000 Pop.
NorthShore CHNA Community	1,589,763	1,463	92.0
Cook County	5,238,216	4,437	84.7
Lake County	703,910	756	107.4
Illinois	12,859,995	9,336	72.6
United States	321,418,820	210,832	65.6

Data Source: US Department of Health & Human Services, Health Resources and Services Administration, Area Health Resource File. 2015. Source geography: County

#### **Poor Dental Health**

This indicator reports the percentage of adults 18 years of age and older who self-report that six or more of their permanent teeth have been removed due to tooth decay, gum disease, or infection. The percentage of adults with poor dental health is favorable for Cook County and significantly favorable for Lake County compared to state and national percentages.

	Total Population Age 18+	Total Adults with Poor Dental Health	Percent Adults with Poor Dental Health
NorthShore CHNA Community	Not Available	Not Available	Not Available
Cook County	3,925,629	540,999	13.8%
Lake County	502,606	44,688	8.9%
Illinois	9,654,603	1,418,280	14.7%
United States	235,375,690	36,842,620	15.7%

Data Source: Centers for Disease Control and Prevention, Behavioral Risk Factor Surveillance System. Additional data analysis by CARES. 2006-10. Source geography: County

## Substance Abuse

#### **Alcohol Consumption**

This indicator reports the percentage of adults 18 years of age and older who self-report heavy alcohol consumption which is defined as more than two drinks per day on average for men and one drink per day on average for women.

	Total Population Age 18+	Estimated Adults Drinking Excessively	Estimated Adults Drinking Excessively (Age-Adjusted Percentage)
NorthShore CHNA Community	Not Available	Not Available	Not Available
Cook County	3,945,556	836,458	21.2%
Lake County	507,251	95,363	18.5%
Illinois	9,654,603	1,930,921	20.4%
United States	232,556,016	38,248,349	16.9%

Data Source: Centers for Disease Control and Prevention, Behavioral Risk Factor Surveillance System. Accessed via the Health Indicators Warehouse. US Department of Health & Human Services, Health Indicators Warehouse. 2006-12. Source geography: County

## Tobacco

#### **Tobacco Usage – Current Smokers**

This indicator is relevant because tobacco use is linked to leading causes of death such as cancer and cardiovascular disease. The smoking rate for Cook County is consistent with state and national rates while the smoking rate for Lake County is very favorable to state and national rates and is the same as the top U.S. performers reported by 2018 County Health Rankings.

	Total Population Age 18+	Total Adults Regularly Smoking Cigarettes	Percent Population Smoking Cigarettes (Age-Adjusted)
NorthShore CHNA Community	Not Available	Not Available	Not Available
Cook County	3,945,556	722,037	18.2%
Lake County	507,251	72,537	14.1%
Illinois	9,654,603	1,766,792	18.4%
United States	232,556,016	41,491,223	18.1%

Data Source: Centers for Disease Control and Prevention, Behavioral Risk Factor Surveillance System. Accessed via the Health Indicators Warehouse. US Department of Health & Human Services, Health Indicators Warehouse. 2006-12. Source geography: County

# Health Status of the Community-Health Outcomes

#### **Cancer Rates**

Indicators below report the age adjusted incidence rates for various types of cancer (cases per 100,000 population per year) as well as the annual averages of new cases for each type of cancer. Data is reported for Cook and Lake Counties for each type of cancer. Additionally, the incidence rate for prostate cancer is also reported for NorthShore's CHNA community. Incident rates for the other types of cancer is not available on an aggregate basis for the 51-zip codes that make up the NorthShore CHNA community. Cancer incident rates for breast cancer are unfavorable than national rates for Cook and Lake Counties. In addition, Cook County's incident rates for colon and rectum cancer as well as prostate cancer are unfavorable to national incident rates.

#### **Cancer Incidence Rate Per 100,000 Population**

	Breast Cancer (Female Population)	Colon and Rectum Cancer (Total Population)	Lung Cancer (Total Population)	Prostate Cancer (Male Population)
NorthShore CHNA Community	Not Available	Not Available	Not Available	113.5
Cook County	130.9	45.1	61.3	118.7
Lake County	144.1	38.0	56.1	103.1
Illinois	131.7	43.9	66.0	114.9
United States	124.7	39.2	60.2	109.0

Data Source: State Cancer Profiles. 2011-15. Source geography: County

#### New Cases (Annual Average)

	Breast Cancer	Colon and Rectum Cancer	Lung Cancer	Prostate Cancer
NorthShore CHNA Community	Not Available	Not Available	Not Available	898
Cook County	3,923	2,496	3,352	3,034
Lake County	568	274	387	376
Illinois	9,947	6,250	9,401	7,862
United States	234,445	139,950	217,545	190,639

Data Source: State Cancer Profiles. 2011-15. Source geography: County

#### Diabetes

The indicators below report the percentage of adult (adults age 20+) and Medicare population with diabetes. NorthShore's community has over 45,000 Medicare beneficiaries who require treatment for diabetes. Cook County's rate for diabetes is consistent with state and national rates, while Lake County's rates for diabetes are favorable to state and national rates.

	Adul	t	Medicare Po	opulation
	Total Adults with Diabetes	Percent Adults with Diabetes	Beneficiaries with Diabetes	Percent Beneficiaries with Diabetes
NorthShore CHNA Community	Not Available	Not Available	45,669	26.0%
Cook County	363,585	8.9%	133,985	27.4%
Lake County	37,181	6.7%	17,765	23.0%
Illinois	890,266	8.5%	381,457	26.3%
United States	24,722,757	9.3%	9,057,809	26.6%

Data Source: Centers for Disease Control and Prevention, National Center for Chronic Disease Prevention and Health Promotion. 2015. Source geography: County and Centers for Medicare and Medicaid Services. 2015. Source geography: County

#### Heart Disease

The indicators below report the percentage of adult (adults age 18+) and Medicare population with heart disease. NorthShore's community has over 45,000 Medicare beneficiaries who require treatment for heart disease. Cook County's rate for heart disease is consistent with state and national rates, while Lake County's rates for heart disease are favorable to state and national rates.

	Ad	ult	Medicare Po	opulation
	Total Adults with Heart Disease	Percent Adults with Heart Disease	Beneficiaries with Heart Disease	Percent Beneficiaries with Heart Disease
NorthShore CHNA Community	Not Available	Not Available	45,258	25.8%
Cook County	111,186	3.4%	129,443	26.5%
Lake County	12,566	2.8%	18,743	24.3%
Illinois	369,926	3.8%	389,168	26.8%
United States	10,407,185	4.4%	9,028,604	26.5%

Data Source: Centers for Disease Control and Prevention, Behavioral Risk Factor Surveillance System. Additional data analysis by CARES. 2011-12. Source geography: County and Centers for Medicare and Medicaid Services. 2015. Source geography: County

#### **High Blood Pressure**

The indicators below report the percentage of adult (adults age 18+) and Medicare population with high blood pressure. The prevalence of high blood pressure in the NorthShore community is consistent with state and national percentages. A significant number of individuals in the community have high blood pressure. Cook County's rate for high blood pressure is consistent with state and national rates, while Lake County's rates for high blood pressure are favorable to state and national rates.

	Adu	lt	Medicare Po	opulation
	Total Adults with High Blood Pressure	Percent Adults with High Blood Pressure	Beneficiaries with High Blood Pressure	Percent Beneficiaries with High Blood Pressure
NorthShore CHNA Community	Not Available	Not Available	96,126	54.7%
Cook County	1,116,592	28.3%	274,535	56.1%
Lake County	132,393	26.1%	39,942	51.7%
Illinois United States	2,722,598 65,476,522	28.2% 28.1%	818,162 18,761,681	56.4% 55.0%

Data Source: Centers for Disease Control and Prevention, Behavioral Risk Factor Surveillance System. Additional data analysis by CARES. 2011-12. Source geography: County and Data Source: Centers for Medicare and Medicaid Services. 2015. Source geography: County

## Health Status of the Community-Mortality

This indicator reports the rate of death due to various conditions. Figures reported are age-adjusted to the year 2000 standard. Coronary heart disease, cancer, lung disease and stroke are leading causes of death in the United States. Adjusted death rates for Lake County are favorable to state and national rates for all causes of death, while rates for Cook County are primarily consistent with state and national rates with the exception of Cook County's adjusted death rate for cancer, which is higher than state and national rates.

#### Age Adjusted Death Rate (Per 100,000 Population)

NorthShore CHNA Community	Drug Poisoning Not Available	Coronary Heart Disease Not Available	Cancer Not Available	Lung Disease Not Available	Stroke Not Available
Cook County	13.6	99.5	170.1	30.1	37.9
Lake County	11.8	74.6	154.3	33.4	30.3
Illinois	14.1	94.4	169.4	38.7	37.7
United States	15.6	99.6	160.9	41.3	36.9

Data Source: Centers for Disease Control and Prevention, National Vital Statistics System. Accessed via CDC WONDER. 2012-2016. Source geography: County.

## **Primary Data Assessment**

Primary data was obtained through two focus groups, stakeholder interviews, and an online community survey described on the following pages.

Two focus groups were conducted on December 5 and 6, 2018. One focus group was comprised of members of the Community Advisory Committees serving each of the hospitals of NorthShore. One-on-one interviews, via telephone, were conducted with each of the hospitals of NorthShore representing public health who were unable to attend the scheduled focus group. A second focus group was conducted with 11 staff members representing a range of departments throughout NorthShore. In addition, one-on-one interviews were conducted with five NorthShore physicians who were unable to attend the scheduled focus group.

Focus groups explored five areas to identify significant health needs of the community as well as potential ways to address identified needs. The areas included 1.) health and quality of life; 2.) barriers to improving community health; 3.) health disparities; 4.) community assets; and 5.) significant health needs.

Key themes regarding significant health issues in the community surfaced in the focus groups and interviews which are summarized below. The key themes below are listed in random order and is not intended to prioritize the key themes in any manner.

- The community has high mental health needs and mental health is a big issue in the community. Steps need to be taken to provide supportive services to those in need and the community needs increased training and education regarding mental health issues. When participants were asked what issues NorthShore should focus on over the next three years, mental health was the highest recommended priority.
- Challenges with navigating insurance and the healthcare system are increasing. Insurance is complicated and individuals often do not understand what type of insurance and/or which insurance network would best suit their needs from a cost perspective as well as location of providers. Patients also have many questions about follow-up care, scheduling, billing and how to access supportive services. Resources to assist with these matters are scarce which leads to patients not securing appropriate follow-up care or needed resources from fear of cost and frustration.
- Continued efforts are needed to increase access to health care, particularly for persons who are uninsured and/or have low incomes. NorthShore has responded to this need through its support of Erie Family Health Center and expansion of urgent care sites. Access may further be expanded through additional financial assistance, mobile medicine and referral assistance.
- Many different cultures are represented in the NorthShore community. Increased efforts are needed to develop relationships with immigrant and refugee populations and provide culturally competent care.
- There are many resources available to assist people with needs in the community. However, social services are somewhat disconnected and there is a general lack of awareness of the available resources. Centralized centers are needed in the community to provide information and assistance with accessing social support services.
- The community has a need for increased education on preventive care, insurance and available medical services for low-income and uninsured.

## **Community Leader Focus Group and Interviews**

# Table 12NorthShore University HealthSystemCommunity Leader – Focus Group Participants

Betsy Baer         Glenview Chamber of Commerce         Community at-large           Robbie Boudreau         Faith in Action         Low-income, uninsured, homeless and families and children           Jill Brickman         Northfield Township         Community at-large           Gayle Byck         Deerfield Parent Network         Children and Families           Catherine Counard MD         Village of Skokie         Community at-large           Lara Cummings         Glenbrook South High School         Adolescents and Families           Lisa Edelson         Niles Township High School District 219         Community at-large           Pam Feinberg         Tri-Con Child Care Center         Low-income and families and children           Anne Flanigan Bassi         Moraine Township         Community at-large           Noy Frial         Turning Point Behavioral Health         Individuals with mental health needs           Tensley Garris         Northbrook Chamber of Commerce         Community at-large           Judy Graff         NAMI Cook County North Suburban         Individuals with mental health needs           Kim Hand         Village of Glenview         Community at-large           Qiythia Hoffman         McGaw YMCA         Community at-large           Cindy Housner         Great Lakes Adaptive Sports Association         Individuals with disabilities	Name	Organization Providing Input	Medically Underserved, Low- Income or Minority Population Represented by Organization
Robble Boudreau         Faith in Action         Low-income, uninsured, homeless and families and children           Jill Brickman         Northfield Township         Community at-large           Gayle Byck         Deerfield Parent Network         Children and Families           Catherine Counard MD         Village of Skokie         Community at-large           Lara Cummings         Glenbrook South High School         Adolescents and Families           Lisa Edelson         Niles Township High School District 219         Community at-large           Pam Feinberg         Tri-Con Child Care Center         Low-income and families and children           Anne Flanigan Bassi         Moraine Township         Community at-large           Noy Frial         Turning Point Behavoral Health         Individuals with mental health needs           Tensley Garris         Northbrook Chamber of Commerce         Community at-large           Judy Graff         NAMI Cook County North Suburban         Individuals with mental health needs           Kim Hand         Village of Glencee         Community at-large           Cindy Housner         Great Lakes Adaptive Sports Association         Individuals with disabilities           Julie Kim         Skokie Police Department         Community at-large           Mary Larson         Evanston/Skokie School District 65         Families and children <td></td> <td></td> <td></td>			
families and children           Jill Brickman         Northfield Township         Community at-large           Gayle Byck         Deerfield Parent Network         Children and Families           Catherine Counard MD         Village of Skokie         Community at-large           Lara Cummings         Glenbrook South High School         Adolescents and Families           Lisa Edelson         Niles Township High School District 219         Community at-large           Pam Feinberg         Tri-Con Child Care Center         Low-income and families and children           Anne Flanigan Bassi         Moraine Township         Community at-large           Noy Frial         Turning Point Behavioral Health         Individuals with mental health needs           Tensley Garris         Northbrook Chamber of Commerce         Community at-large           Judy Graff         NAMI Cook County North Suburban         Individuals with mental health needs           Kim Hand         Village of Glencoe         Community at-large           Cindy Housner         Great Lakes Adaptive Sports Association         Individuals with disabilities           Julie Kim         Skokie Police Department         Community at-large           Lisa Kritz         Lake County Health Department         Community at-large           Mary Larson         Evanotn/Skokie School District 65		Faith in Action	
Gayle Byck         Deerfield Parent Network         Children and Families           Catherine Counard MD         Village of Skokie         Community at-large           Lara Cummings         Glenbrook South High School District 219         Community at-large           Pam Feinberg         Tri-Con Child Care Center         Low-income and families and children           Anne Flanigan Bassi         Moraine Township         Community at-large           Noy Frial         Turning Point Behavioral Health         Individuals with mental health needs           Tensley Garris         Northbrook Chamber of Commerce         Community at-large           Judy Graff         NAMI Cook County North Suburban         Individuals with mental health needs           Kim Hand         Village of Glenview         Community at-large           William Hansen         Family Services of Glencoe         Community at-large           Cindy Housner         Great Lakes Adaptive Sports Association         Individuals with disabilities           Julie Kim         Skokie Police Department         Community at-large           Mary Larson         Evanston/Skokie School District 65         Families and Children           Marcia McManon         Northwest Suburban United Way         Low-income, uninsured, homeless and families and children           Marcia McMahon         Northwest Suburban United Way <td< td=""><td></td><td></td><td></td></td<>			
Catherine Counard MDVillage of SkokieCommunity at-largeLara CummingsGlenbrook South High SchoolAdolescents and FamiliesLisa EdelsonNiles Township High School District 219Community at-largePam FeinbergTri-Con Child Care CenterLow-income and families and childrenAnne Flanigan BassiMoraine TownshipCommunity at-largeNoy FrialTurning Point Behavioral HealthIndividuals with mental health needsTensley GarrisNorthbrook Chamber of CommerceCommunity at-largeJudy GraffNAMI Cook County North SuburbanIndividuals with mental health needsKim HandVillage of GlenviewCommunity at-largeWilliam HansenFamily Services of GlencoeCommunity at-largeCindy HousnerGreat Lakes Adaptive Sports AssociationIndividuals with disabilitiesJulie KimSkokie Police DepartmentCommunity at-largeLisa KritzLake County Health DepartmentCommunity at-largeMary LarsonEvanston/Skokie School District 65Families and ChildrenMaureen McDonnellPeer ServicesIndividuals with substance abuseMarcia McMahonNorthwest Suburban United WayLow-income, uninsured, homeless and families and childrenPaul PolepEvanston Fire DepartmentCommunity at-largePastor Kyle SeversonSt. Philip Lutheran ChurchCommunity at-largeRodadonNorthwest Suburban United WayLow-income, uninsured, homeless and families and childrenPaul PolepEvanston Fire DepartmentCommunity at-large	Jill Brickman	Northfield Township	Community at-large
Lara CummingsGlenbrook South High SchoolAdolescents and FamiliesLisa EdelsonNiles Township High School District 219Community at-largePam FeinbergTri-Con Child Care CenterLow-income and families and childrenAnne Flanigan BassiMoraine TownshipCommunity at-largeNoy FrialTurning Point Behavioral HealthIndividuals with mental health needsTensley GarrisNorthbrook Chamber of CommerceCommunity at-largeJudy GraffNAMI Cook County North SuburbanIndividuals with mental health needsKim HandVillage of GlenviewCommunity at-largeWilliam HansenFamily Services of GlencoeCommunity at-largeCynthia HoffmanMcGaw YMCACommunity at-largeCindy HousnerGreat Lakes Adaptive Sports AssociationIndividuals with disabilitiesJulie KimSkokie Police DepartmentCommunity at-largeMary LarsonEvanston/Skokie School District 65Families and ChildrenMichele MangrumCJE Senior LifeSenior citizensMaureen McDonnellPeer ServicesIndividuals with substance abuseMarcia McMahonNorthwest Suburban United WayLow-income, uninsured, homeless and families and childrenPaul PolepEvanston Fire DepartmentCommunity at-largeSteve SamuelsonFrisbie Senior CenterSenior citizensPastor Kyle SeversonSt. Philip Lutheran ChurchCommunity at-largeKeith TerryTerry Performance GroupCommunity at-largeKeith TerryTerry Performance GroupCommunity	Gayle Byck	Deerfield Parent Network	Children and Families
Lisa EdelsonNiles Township High School District 219Community at-largePam FeinbergTri-Con Child Care CenterLow-income and families and childrenAnne Flanigan BassiMoraine TownshipCommunity at-largeNoy FrialTurning Point Behavioral HealthIndividuals with mental health needsTensley GarrisNorthbrook Chamber of CommerceCommunity at-largeJudy GraffNAMI Cook County North SuburbanIndividuals with mental health needsKim HandVillage of GlenviewCommunity at-largeWilliam HansenFamily Services of GlencoeCommunity at-largeCynthia HoffmanMcGaw YMCACommunity at-largeCindy HousnerGreat Lakes Adaptive Sports AssociationIndividuals with disabilitiesJulie KimSkokie Police DepartmentCommunity at-largeMary LarsonEvanston/Skokie School District 65Families and ChildrenMichele MangrumCJE Senior LifeSenior citizensMaureen McDonnellPeer ServicesIndividuals with substance abuseMarcia McMahonNorthwest Suburban United WayLow-income, uninsured, homeless and families and childrenPaul PolepEvanston Fire DepartmentCommunity at-largeSteve SamuelsonFrisbie Senior CenterSenior citizensPastor Kyle SeversonSt. Philip Lutheran ChurchCommunity at-largeKeith TenyTerry Performance GroupCommunity at-largeKeith TenyTerry Performance GroupCommunity at-largeRobin VarnadoErie Family Health CenterLow-income and uninsured		Village of Skokie	Community at-large
Pam FeinbergTri-Con Child Care CenterLow-income and families and childrenAnne Flanigan BassiMoraine TownshipCommunity at-largeNoy FrialTurning Point Behavioral HealthIndividuals with mental health needsTensley GarrisNorthbrook Chamber of CommerceCommunity at-largeJudy GraffNAMI Cook County North SuburbanIndividuals with mental health needsKim HandVillage of GlenviewCommunity at-largeWilliam HansenFamily Services of GlencoeCommunity at-largeCynthia HoffmanMcGaw YMCACommunity at-largeCindy HousnerGreat Lakes Adaptive Sports AssociationIndividuals with disabilitiesJulie KimSkokie Police DepartmentCommunity at-largeLisa KritzLake County Health DepartmentCommunity at-largeMary LarsonEvanston/Skokie School District 65Families and ChildrenMarcia McMahonNorthwest Suburban United WayLow-income, uninsured, homeless and families and childrenPaul PolepEvanston Fire DepartmentCommunity at-largeSteve SamuelsonFrisbie Senior CenterSenior citizensPastor Kyle SeversonSt. Philip Lutheran ChurchCommunity at-largeEvonda Thomas-SmithCity of Evanston-Department of HealthCommunity at-largeKeith TerryTerry Performance GroupCommunity at-largeRobin VarnadoErie Family Health CenterLow-income and uninsured families	Lara Cummings	Glenbrook South High School	Adolescents and Families
Anne Flanigan BassiMoraine TownshipCommunity at-largeNoy FrialTurning Point Behavioral HealthIndividuals with mental health needsTensley GarrisNorthbrook Chamber of CommerceCommunity at-largeJudy GraffNAMI Cook County North SuburbanIndividuals with mental health needsKim HandVillage of GlenviewCommunity at-largeWilliam HansenFamily Services of GlencoeCommunity at-largeCynthia HoffmanMcGaw YMCACommunity at-largeCindy HousnerGreat Lakes Adaptive Sports AssociationIndividuals with disabilitiesJulie KimSkokie Police DepartmentCommunity at-largeLisa KritzLake County Health DepartmentCommunity at-largeMary LarsonEvanston/Skokie School District 65Families and ChildrenMaureen McDonnellPeer ServicesIndividuals with substance abuseMarcia McMahonNorthwest Suburban United WayLow-income, uninsured, homeless and families and childrenPaul PolepEvanston Fire DepartmentCommunity at-largeSteve SamuelsonFrisbie Senior CenterSenior citizensPastor Kyle SeversonSt. Philip Lutheran ChurchCommunity at-largeEvonda Thomas-SmithCity of Evanston-Department of HealthCommunity at-largeKeith TerryTerry Performance GroupCommunity at-largeRobin VarnadoErie Family Health CenterLow-income and uninsured families	Lisa Edelson	Niles Township High School District 219	Community at-large
Noy FrialTurning Point Behavioral HealthIndividuals with mental health needsTensley GarrisNorthbrook Chamber of CommerceCommunity at-largeJudy GraffNAMI Cook County North SuburbanIndividuals with mental health needsKim HandVillage of GlenviewCommunity at-largeWilliam HansenFamily Services of GlencoeCommunity at-largeCynthia HoffmanMcGaw YMCACommunity at-largeCindy HousnerGreat Lakes Adaptive Sports AssociationIndividuals with disabilitiesJulie KimSkokie Police DepartmentCommunity at-largeLisa KritzLake County Health DepartmentCommunity at-largeMary LarsonEvanston/Skokie School District 65Families and ChildrenMaureen McDonnellPeer ServicesIndividuals with substance abuseMarcia McMahonNorthwest Suburban United WayLow-income, uninsured, homeless and families and childrenPaul PolepEvanston Fire DepartmentCommunity at-largeSteve SamuelsonFrisbie Senior CenterSenior citizensPastor Kyle SeversonSt. Philip Lutheran ChurchCommunity at-largeEvonda Thomas-SmithCity of Evanston-Department of HealthCommunity at-largeKeith TerryTerry Performance GroupCommunity at-largeRobin VarnadoErie Family Health CenterLow-income and uninsured families	Pam Feinberg	Tri-Con Child Care Center	Low-income and families and children
Tensley GarrisNorthbrook Chamber of CommerceCommunity at-largeJudy GraffNAMI Cook County North SuburbanIndividuals with mental health needsKim HandVillage of GlenviewCommunity at-largeWilliam HansenFamily Services of GlencoeCommunity at-largeCynthia HoffmanMcGaw YMCACommunity at-largeCindy HousnerGreat Lakes Adaptive Sports AssociationIndividuals with disabilitiesJulie KimSkokie Police DepartmentCommunity at-largeLisa KritzLake County Health DepartmentCommunity at-largeMary LarsonEvanston/Skokie School District 65Families and ChildrenMaureen McDonnellPeer ServicesIndividuals with substance abuseMarcia McMahonNorthwest Suburban United WayLow-income, uninsured, homeless and families and childrenPaul PolepEvanston Fire DepartmentCommunity at-largeSteve SamuelsonFrisbie Senior CenterSenior citizensPastor Kyle SeversonSt. Philip Lutheran ChurchCommunity at-largeEvonda Thomas-SmithCity of Evanston-Department of HealthCommunity at-largeKeith TerryTerry Performance GroupCommunity at-largeRobin VarnadoErie Family Health CenterLow-income and uninsured families	Anne Flanigan Bassi	Moraine Township	Community at-large
Judy GraffNAMI Cook County North SuburbanIndividuals with mental health needsKim HandVillage of GlenviewCommunity at-largeWilliam HansenFamily Services of GlencoeCommunity at-largeCynthia HoffmanMcGaw YMCACommunity at-largeCindy HousnerGreat Lakes Adaptive Sports AssociationIndividuals with disabilitiesJulie KimSkokie Police DepartmentCommunity at-largeLisa KritzLake County Health DepartmentCommunity at-largeMary LarsonEvanston/Skokie School District 65Families and ChildrenMichele MangrumCJE Senior LifeSenior citizensMaureen McDonnellPeer ServicesIndividuals with substance abuseMarcia McMahonNorthwest Suburban United WayLow-income, uninsured, homeless and families and childrenPaul PolepEvanston Fire DepartmentCommunity at-largeSteve SamuelsonFrisbie Senior CenterSenior citizensPastor Kyle SeversonSt. Philip Lutheran ChurchCommunity at-largeEvonda Thomas-SmithCity of Evanston-Department of HealthCommunity at-largeKeith TerryTerry Performance GroupCommunity at-largeRobin VarnadoErie Family Health CenterLow-income and uninsured families	Noy Frial	Turning Point Behavioral Health	Individuals with mental health needs
Kim HandVillage of GlenviewCommunity at-largeWilliam HansenFamily Services of GlencoeCommunity at-largeCynthia HoffmanMcGaw YMCACommunity at-largeCindy HousnerGreat Lakes Adaptive Sports AssociationIndividuals with disabilitiesJulie KimSkokie Police DepartmentCommunity at-largeLisa KritzLake County Health DepartmentCommunity at-largeMary LarsonEvanston/Skokie School District 65Families and ChildrenMichele MangrumCJE Senior LifeSenior citizensMaureen McDonnellPeer ServicesIndividuals with substance abuseMarcia McMahonNorthwest Suburban United WayLow-income, uninsured, homeless and families and childrenPaul PolepEvanston Fire DepartmentCommunity at-largeSteve SamuelsonFrisbie Senior CenterSenior citizensPastor Kyle SeversonSt. Philip Lutheran ChurchCommunity at-largeEvonda Thomas-SmithCity of Evanston-Department of HealthCommunity at-largeKeith TerryTerry Performance GroupCommunity at-largeRobin VarnadoErie Family Health CenterLow-income and uninsured families	Tensley Garris	Northbrook Chamber of Commerce	Community at-large
William HansenFamily Services of GlencoeCommunity at-largeCynthia HoffmanMcGaw YMCACommunity at-largeCindy HousnerGreat Lakes Adaptive Sports AssociationIndividuals with disabilitiesJulie KimSkokie Police DepartmentCommunity at-largeLisa KritzLake County Health DepartmentCommunity at-largeMary LarsonEvanston/Skokie School District 65Families and ChildrenMichele MangrumCJE Senior LifeSenior citizensMaureen McDonnellPeer ServicesIndividuals with substance abuseMarcia McMahonNorthwest Suburban United WayLow-income, uninsured, homeless and families and childrenPaul PolepEvanston Fire DepartmentCommunity at-largeSteve SamuelsonFrisbie Senior CenterSenior citizensPastor Kyle SeversonSt. Philip Lutheran ChurchCommunity at-largeEvonda Thomas-SmithCity of Evanston-Department of HealthCommunity at-largeKeith TerryTerry Performance GroupCommunity at-largeRobin VarnadoErie Family Health CenterLow-income and uninsured families	Judy Graff	NAMI Cook County North Suburban	Individuals with mental health needs
Cynthia HoffmanMcGaw YMCACommunity at-largeCindy HousnerGreat Lakes Adaptive Sports AssociationIndividuals with disabilitiesJulie KimSkokie Police DepartmentCommunity at-largeLisa KritzLake County Health DepartmentCommunity at-largeMary LarsonEvanston/Skokie School District 65Families and ChildrenMichele MangrumCJE Senior LifeSenior citizensMaureen McDonnellPeer ServicesIndividuals with substance abuseMarcia McMahonNorthwest Suburban United WayLow-income, uninsured, homeless and families and childrenPaul PolepEvanston Fire DepartmentCommunity at-largeSteve SamuelsonFrisbie Senior CenterSenior citizensPastor Kyle SeversonSt. Philip Lutheran ChurchCommunity at-largeEvonda Thomas-SmithCity of Evanston-Department of HealthCommunity at-largeKeith TerryTerry Performance GroupCommunity at-largeRobin VarnadoErie Family Health CenterLow-income and uninsured families	Kim Hand	Village of Glenview	Community at-large
Cindy HousnerGreat Lakes Adaptive Sports AssociationIndividuals with disabilitiesJulie KimSkokie Police DepartmentCommunity at-largeLisa KritzLake County Health DepartmentCommunity at-largeMary LarsonEvanston/Skokie School District 65Families and ChildrenMichele MangrumCJE Senior LifeSenior citizensMaureen McDonnellPeer ServicesIndividuals with substance abuseMarcia McMahonNorthwest Suburban United WayLow-income, uninsured, homeless and families and childrenPaul PolepEvanston Fire DepartmentCommunity at-largeSteve SamuelsonFrisbie Senior CenterSenior citizensPastor Kyle SeversonSt. Philip Lutheran ChurchCommunity at-largeEvonda Thomas-SmithCity of Evanston-Department of HealthCommunity at-largeKeith TerryTerry Performance GroupCommunity at-largeRobin VarnadoErie Family Health CenterLow-income and uninsured families	William Hansen	Family Services of Glencoe	Community at-large
Julie KimSkokie Police DepartmentCommunity at-largeLisa KritzLake County Health DepartmentCommunity at-largeMary LarsonEvanston/Skokie School District 65Families and ChildrenMichele MangrumCJE Senior LifeSenior citizensMaureen McDonnellPeer ServicesIndividuals with substance abuseMarcia McMahonNorthwest Suburban United WayLow-income, uninsured, homeless and families and childrenPaul PolepEvanston Fire DepartmentCommunity at-largeSteve SamuelsonFrisbie Senior CenterSenior citizensPastor Kyle SeversonSt. Philip Lutheran ChurchCommunity at-largeEvonda Thomas-SmithCity of Evanston-Department of HealthCommunity at-largeKeith TerryTerry Performance GroupCommunity at-largeRobin VarnadoErie Family Health CenterLow-income and uninsured families	Cynthia Hoffman	McGaw YMCA	Community at-large
Lisa KritzLake County Health DepartmentCommunity at-largeMary LarsonEvanston/Skokie School District 65Families and ChildrenMichele MangrumCJE Senior LifeSenior citizensMaureen McDonnellPeer ServicesIndividuals with substance abuseMarcia McMahonNorthwest Suburban United WayLow-income, uninsured, homeless and families and childrenPaul PolepEvanston Fire DepartmentCommunity at-largeSteve SamuelsonFrisbie Senior CenterSenior citizensPastor Kyle SeversonSt. Philip Lutheran ChurchCommunity at-largeEvonda Thomas-SmithCity of Evanston-Department of HealthCommunity at-largeKeith TerryTerry Performance GroupCommunity at-largeRobin VarnadoErie Family Health CenterLow-income and uninsured families	Cindy Housner	Great Lakes Adaptive Sports Association	Individuals with disabilities
Mary LarsonEvanston/Skokie School District 65Families and ChildrenMichele MangrumCJE Senior LifeSenior citizensMaureen McDonnellPeer ServicesIndividuals with substance abuseMarcia McMahonNorthwest Suburban United WayLow-income, uninsured, homeless and families and childrenPaul PolepEvanston Fire DepartmentCommunity at-largeSteve SamuelsonFrisbie Senior CenterSenior citizensPastor Kyle SeversonSt. Philip Lutheran ChurchCommunity at-largeEvonda Thomas-SmithCity of Evanston-Department of HealthCommunity at-largeKeith TerryTerry Performance GroupCommunity at-largeRobin VarnadoErie Family Health CenterLow-income and uninsured families	Julie Kim	Skokie Police Department	Community at-large
Michele MangrumCJE Senior LifeSenior citizensMaureen McDonnellPeer ServicesIndividuals with substance abuseMarcia McMahonNorthwest Suburban United WayLow-income, uninsured, homeless and families and childrenPaul PolepEvanston Fire DepartmentCommunity at-largeSteve SamuelsonFrisbie Senior CenterSenior citizensPastor Kyle SeversonSt. Philip Lutheran ChurchCommunity at-largeEvonda Thomas-SmithCity of Evanston-Department of HealthCommunity at-largeKeith TerryTerry Performance GroupCommunity at-largeRobin VarnadoErie Family Health CenterLow-income and uninsured families	Lisa Kritz	Lake County Health Department	Community at-large
Maureen McDonnellPeer ServicesIndividuals with substance abuseMarcia McMahonNorthwest Suburban United WayLow-income, uninsured, homeless and families and childrenPaul PolepEvanston Fire DepartmentCommunity at-largeSteve SamuelsonFrisbie Senior CenterSenior citizensPastor Kyle SeversonSt. Philip Lutheran ChurchCommunity at-largeEvonda Thomas-SmithCity of Evanston-Department of HealthCommunity at-largeKeith TerryTerry Performance GroupCommunity at-largeRobin VarnadoErie Family Health CenterLow-income and uninsured families	Mary Larson	Evanston/Skokie School District 65	Families and Children
Marcia McMahonNorthwest Suburban United WayLow-income, uninsured, homeless and families and childrenPaul PolepEvanston Fire DepartmentCommunity at-largeSteve SamuelsonFrisbie Senior CenterSenior citizensPastor Kyle SeversonSt. Philip Lutheran ChurchCommunity at-largeEvonda Thomas-SmithCity of Evanston-Department of HealthCommunity at-largeKeith TerryTerry Performance GroupCommunity at-largeRobin VarnadoErie Family Health CenterLow-income and uninsured families	Michele Mangrum	CJE Senior Life	Senior citizens
Faul PolepEvanston Fire DepartmentCommunity at-largeSteve SamuelsonFrisbie Senior CenterSenior citizensPastor Kyle SeversonSt. Philip Lutheran ChurchCommunity at-largeEvonda Thomas-SmithCity of Evanston-Department of HealthCommunity at-largeKeith TerryTerry Performance GroupCommunity at-largeRobin VarnadoErie Family Health CenterLow-income and uninsured families	Maureen McDonnell		Individuals with substance abuse
Paul PolepEvanston Fire DepartmentCommunity at-largeSteve SamuelsonFrisbie Senior CenterSenior citizensPastor Kyle SeversonSt. Philip Lutheran ChurchCommunity at-largeEvonda Thomas-SmithCity of Evanston-Department of HealthCommunity at-largeKeith TerryTerry Performance GroupCommunity at-largeRobin VarnadoErie Family Health CenterLow-income and uninsured families	Marcia McMahon	Northwest Suburban United Way	Low-income, uninsured, homeless and
Steve SamuelsonFrisbie Senior CenterSenior citizensPastor Kyle SeversonSt. Philip Lutheran ChurchCommunity at-largeEvonda Thomas-SmithCity of Evanston-Department of HealthCommunity at-largeKeith TerryTerry Performance GroupCommunity at-largeRobin VarnadoErie Family Health CenterLow-income and uninsured families			families and children
Pastor Kyle SeversonSt. Philip Lutheran ChurchCommunity at-largeEvonda Thomas-SmithCity of Evanston-Department of HealthCommunity at-largeKeith TerryTerry Performance GroupCommunity at-largeRobin VarnadoErie Family Health CenterLow-income and uninsured families	Paul Polep		Community at-large
Evonda Thomas-SmithCity of Evanston-Department of HealthCommunity at-largeKeith TerryTerry Performance GroupCommunity at-largeRobin VarnadoErie Family Health CenterLow-income and uninsured families	Steve Samuelson	Frisbie Senior Center	Senior citizens
Keith TerryTerry Performance GroupCommunity at-largeRobin VarnadoErie Family Health CenterLow-income and uninsured families	Pastor Kyle Severson	St. Philip Lutheran Church	Community at-large
Robin Varnado         Erie Family Health Center         Low-income and uninsured families	Evonda Thomas-Smith		Community at-large
	Keith Terry	Terry Performance Group	Community at-large
and children	Robin Varnado	Erie Family Health Center	Low-income and uninsured families
			and children

#### 1. General Opinions Regarding Health in the Community

#### **Mental Health**

Mental health was consistently reported as a big issue in the community. Participants noted overall health, for many, is declining due to mental health issues. In recent years, there have been increasing levels of stress in daily lives, which has resulted in a significant increase in anxiety and depression among community members. Various factors contributing to the rising problems with mental health include substance abuse and addiction, complicated family dynamics, homelessness, and isolation. A recent program in the community known as "Resilient Families" identified two thirds of the population have mental health issues that are not being addressed.

Participants also noted the growing understanding of how adverse childhood experiences, ("A.C.E.'s"), impact individuals throughout their adult life. In order to address current behaviors and conditions, there is a need to put an increasing emphasis on understanding the underlying causes behind the current behaviors and conditions.

Participants noted mental health resources were scarce. One of the biggest unmet health needs in the community is the lack of mental health providers. The number of mental health providers who accept patients with Medicaid is also extremely limited.

In addition, education surrounding mental health and well-being as well as outreach regarding available mental health services within the community are needed. Participants expressed that programs such as Mental Health First Aid could be very valuable for the community and recommended that steps should be taken to offer this training for schools, employers, churches, social services and medical providers.

#### Access to Care

Participants noted the high cost of care prohibits them from seeking care. High-deductible plans are shifting more of the cost of healthcare to the patient. In many cases, patients are unable to quantify and budget for medical treatment. Fear of the unknown and potentially high cost of care results in individuals delaying medical care.

Participants acknowledged that NorthShore has been instrumental in helping establish Erie Family Health Center in the community, which is providing much needed access for families and children who are uninsured or who have low incomes and are unable to afford healthcare. Within the community, there is a large percentage of persons who are eligible to utilize the services of Erie Family Health Center and with support from organizations, such as NorthShore, Erie Family Health Center plans to double its capacity in 2019. Participants expressed a need for additional providers and resources serving low-income and uninsured populations. They suggested expanding Erie Family Health Center into Lake County as a potential strategy to provide resources to low-income and uninsured populations.

Focus group participants noted an increased need to deliver services outside the hospital setting through mobile outreach efforts and telemedicine to create access where people need it.

#### Navigation and Coordination of Care

Focus group participants also discussed the challenges with navigating the healthcare system. The healthcare and insurance systems are confusing and many individuals need assistance to understand what healthcare services are available. Individuals also need education on what insurance benefits will or will not cover and how to best access needed services.

Coordination of care and appropriate referrals to specialists were also noted as challenges. The availability of urgent care services was noted as a positive factor relating to access. However, once treated at an urgent care site, patients often have a difficult time securing follow-up or routine medical appointments. Increased resources are needed to facilitate appropriate continuity of care for patients.

#### Information and Support Services

NorthShore serves a large geographic area that is highly populated. Often persons in the community simply do not know where to go to obtain education or needed services. The impact from budget cuts has resulted in public health not being able to provide certain services. Educating the public on where to go for help is challenging. Focus group participants recommended the need for centralized hubs or resource centers throughout the community to provide consistent and non-threatening information on the available support services. Participants noted that government centers and libraries provide a natural setting for a physical location of such hubs, but there is a need to provide trained and knowledgeable staff for such resource centers.

In addition, there are opportunities for community organizations, local government, schools and employers to collaborate with NorthShore. Participants acknowledged NorthShore is actively involved in committees throughout the community working on community health plans. Participants recommended such collaborations and partnerships be expanded.

#### Substance Abuse

Participants noted increasing rates of substance abuse and deaths related to drug overdoses. Unhealthy habits such as binge drinking and vaping are also negatively impacting the health of the community and contributing to increased mental health issues. Substance abuse affects many individuals and families and is a big concern in the community.

#### **Adult Dental Services**

Participants noted an increasing need for affordable adult dentistry services.

#### 2. Underserved Populations and Communities of Need

Focus group participants were asked to provide their opinions regarding specific populations or groups of people whose health or quality of life may not be as good as others. They were also asked identify underlying causes for the health disparities.

#### **Uninsured and Persons with Low-Incomes**

Virtually, all of the key stakeholders identified persons living with low-incomes or in poverty, particularly children, as most likely to be underserved due to lack of access to services. Lack of financial resources prevents persons with low-income from seeking medical care and receiving the resources they need. This population may lack the necessary resources or education to recognize health problems and seek help in a timely manner. Stakeholders acknowledged NorthShore's expansion into the community and their efforts to establish care facilities in underserved communities.

Continual efforts are needed to get the word out about the many resources available at NorthShore and other community resources available to the uninsured population and low-income populations. Another suggested response was for employers to become stewards of helping employees access adult care.

#### Low-Income Elderly

Stakeholders also identified the low-income elderly as an underserved population within the community. This population may be struggling financially and socially due to the high cost of living and isolation.

It was also mentioned that seniors sometimes lack the ability to carry out activities of daily living. Many seniors do not have family members living nearby who can provide needed support. Without additional support, they are often not equipped to take care of themselves when they are released from an inpatient stay at the hospital.

Additionally, older adults with cognitive impairments such as Alzheimer's or Dementia were identified as an underserved population as many are not getting the care they need. For many elderly, the cost of housing with assisted living and memory care units is more than they can afford and many remain in their homes which is unsafe and allows medical conditions to remain untreated.

#### **Persons with Mental Health Needs**

Persons with mental health issues and drug addiction have unmet health needs because there are not a lot of services to treat and support them. In addition, the stigma surrounding mental health and drug addiction can limit one's ability to seek treatment. Drug addicts have unmet health care needs because often there are mental health issues which are not being addressed for persons dealing with drug addiction.

#### **Immigrants and Refugees**

The last group of underserved persons noted was immigrants and refugees who live in the community. The language barrier and lack of legal status for many of these undocumented immigrants limits the health care and social services they are able to access.

Participants noted that there are over 100 different languages spoken in the community. Communication and outreach needs to be culturally diverse and customized for the many different cultures and languages present in the community. Some participants suggested NorthShore should rethink messaging in marketing materials to include more diverse faces on billboards and print materials to communicate NorthShore's commitment to serving persons with differing cultural backgrounds. Another suggestion was to identify leaders among the various immigrant and refugee groups to help develop relationships and trust with NorthShore and other available sources of support in the community.

#### 3. Barriers

Key stakeholders were asked what barriers or problems keep community residents from obtaining necessary health services and improving health in their community.

#### Financial/Lack of Insurance

The majority of the key stakeholders indicated that managing the cost of healthcare with other needs is the biggest barrier to improving health in the community. Many families are forced to choose between basic needs such as food and housing versus insurance. Many employers do not provide insurance and there is a growing number of persons who are unable to afford suitable plans for the coverage needed.

In addition, the increase in high-deductible health plans increases fear of unexpected costs as a result of seeking medical treatment leading many to forego going to the doctor on a regular basis or to address medical concerns.

The number of providers who accept low-income patients is decreasing. For persons who are uninsured or have Medicaid, finding a provider or certain specialists, can be challenging and individuals often are not able to make an appointment in a reasonable time. Often hours of operation for medical offices, diagnostic centers and labs prohibit these patients' ability to timely schedule appointments.

#### Access to Care

Navigating the health system is challenging and there is a lack of coordination with social services to assist with accessing healthcare, transportation issues and other needed support. People of all ages are overwhelmed with understanding health insurance and do not understand how to access health care in the appropriate setting. Convenient hours and locations also contribute to individuals seeking care from

multiple providers and not establishing routine preventive care plans with a consistent primary care provider.

#### Language

As noted above, over 100 languages are spoken in the community. Language barriers prevent certain populations from accessing health care they need. Education and outreach needs to be specifically designed for the multiple languages and cultures represented in the NorthShore community.

#### Lack of Affordable Healthy Food

Focus group participants noted the high cost of healthy food being a barrier to improved health in the community. Often, seniors are foregoing healthy food to pay for high cost of prescriptions. Children are particularly impacted by food deserts and high cost of nutritious food. For many children, lunch provided at school may be the only access to healthy food they have. Participants expressed challenges with providing healthy food for children in low-income families when school is not in session.

#### 4. Community Assets

When asked about the most significant assets supporting community health, focus group members mentioned the following:

#### **Erie Community Health Center**

The opening of Erie Community Health Center, a federally qualified health center has provided increased access for individuals who are uninsured or have low-incomes in the community.

#### Libraries and Government Centers

Participants reported libraries and government centers as important community resources that provide gathering spaces and access for community members of all ages and socioeconomic status. Both are valuable partners to provide information on health issues and social services to the public.

#### **Collaboration and Partnerships**

Many organizations throughout the community are willing to provide assistance and collaborate to make positive changes in the community. NorthShore's Community Advisory Committees provide a forum for organizations to work together to address community concerns. Partnerships can be expanded and increasingly utilized to distribute health information and education to the community. In addition, NorthShore may want to consider promoting the many non-profit organizations serving the community by educating its employees on the available services these nonprofits provide.

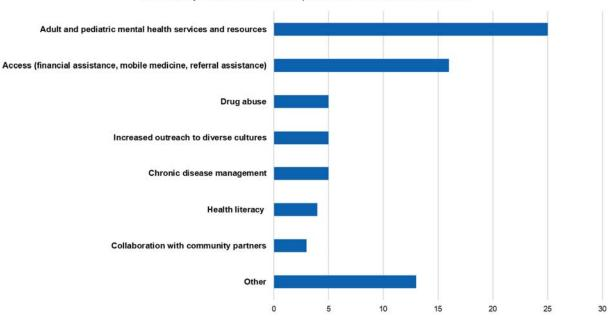
#### 5. Significant Health Issues

After the four areas above were discussed, participants were asked to identify the most serious health issues facing the community. The following issues were identified and are not intended to indicate any ranking or priority.

- Access to health services for low-income/uninsured
- Need for navigation and referral assistance through the health system
- Lack of awareness and need for communication on what agencies/resources are already available
- High mental health needs

- Substance abuse
- Need for increased education on preventive care, insurance and available medical services for low-income and uninsured
- Chronic diseases such as diabetes
- Issues with aging population such as Alzheimer's and Dementia
- Need for increased outreach to various immigrant and refugee population, including culturally competent care

Each participant was also asked to provide his/her opinion as to the top three issues that NorthShore should focus its community benefit investments over the next 3-5 years. The chart below summarizes their recommendations.



Community Leader Focus Group-Recommended Areas to Focus

# Focus Group and Interviews with NorthShore Staff Leaders and Physicians

# Table 13NorthShore University HealthSystemNorthShore Staff Leaders – Focus Group Participants

Name	Title and Hospital Department
Kathy Ashlevitz	Director of Cardiology, NorthShore Medical Group
Tyler Bauer	Vice President, NorthShore Medical Group
Dr. Woody Denham	NorthShore Medical Group
Cindy Geaslin	Director, Patient Registration
Linda Green	Director, Kellogg Cancer Center
Jeannine Herbst	Assistant Vice President, Psychiatry & Behavioral Health
Kevin Katz	Assistant Vice President of Neurology, NorthShore Medical Group
Dr. Morris Kharasch	NorthShore Medical Group
Maria Knecht	Vice President of Nursing, Glenbrook Hospital
Dr. Frederick Miller	NorthShore Medical Group
Dolores Perez	Director of Managed Care
Dr. John Revis	NorthShore Medical Group
Mike Vernon	Director of Infection Control
Dr. Gregory Wallman	NorthShore Medical Group
Gwen Wilson	Supervisor, Patient Registration, Outpatient Services
Heather Woodhouse Ellis	Clinical Manager, Emergency Department, Highland Park Hospital

#### 1. General Opinions Regarding Health in the Community

#### Access to Specialists

Focus group participants indicated challenges with access to specialists, particularly for mental health professionals and providers who treat conditions such as diabetes.

#### Access to Care

Participants noted certain populations have challenges with accessing care. Many young adults are underinsured or uninsured and do not seek care due to the potential costs and lack of resources to pay for services. In addition, persons with low incomes or who are uninsured are unaware of the financial assistance that may be available to them. Cost of care prohibits individuals in the community from seeking needed medical services and more outreach is needed to educate the public on resources available in the community.

#### **Mental Health**

Health behaviors and outcomes for many individuals are directly linked to mental health issues that are not being addressed. Participants expressed many in the community are not addressing mental health issues because they do not understand the linkages and there are not enough mental health providers in the community. High stress and limited personal resources are leading to increased rates of mental health issues within the community.

#### **Chronic Diseases and Support Services**

The community is aging and NorthShore is treating chronic diseases at higher rates. The most prevalent health issues include chronic disease risk factors such as hypertension and obesity. Over recent years, contact with primary care physicians has declined and individuals are not receiving basic screenings and check-ups which is negatively impacting health in the community. Diseases such as cancer and diabetes are going undetected and untreated leading to poorer outcomes and additional health issues for individuals. Increased communication and promotion of the available screenings and resources are needed throughout the community. In addition, staff would benefit from training and education on the abundant community resources that are available to provide supportive services in the community as they have opportunities to provide needed outreach to patients on a regular basis.

#### **Navigation of Care**

Navigating today's healthcare system is challenging and patients have questions related to a wide range of topics including insurance, scheduling and how to access support services. Newly insured individuals often struggle to understand how their insurance plan works and individuals often do not understand what type of insurance and/or which insurance network would best suit their needs from a cost perspective as well as location of providers. For many, the inability to obtain assistance with these issues prohibits them from taking the necessary steps to secure medical care.

Expansion of NorthShore's urgent care services was noted as a positive step in providing increased access to care. However, participants reported that once a condition is diagnosed, through an urgent care or emergency room visit, patients might encounter challenges with securing appropriate follow-up care with primary care physicians or specialists due to long wait times for appointments or specialists who may not be accepting new patients.

Today's insurance and health system model is complicated and more and more individuals are seeking assistance, but assistance is hard to find. Patients seek answers from multiple avenues within the healthcare system which is an inefficient and ineffective allocation of healthcare system resources. In addition, many people are unaware of the available resources and assistance that is available to them. Without knowledge regarding the available resources and an understanding of how to access needed services, patients are forgoing care.

A centralized resource center to address the many questions patients have and to provide assistance with accessing resources may be a solution to this issue.

#### 2. Underserved Populations and Communities of Need

Focus group participants were asked to provide their opinions regarding specific populations or groups of people whose health or quality of life may not be as good as others. They were also asked identify underlying causes for the health disparities.

#### **Uninsured and Persons with Low-Incomes**

Focus group participants identified uninsured persons as most likely to be underserved due to lack of access to services. Uninsured persons are often unaware of the many available resources that are available to them throughout the community. More outreach is needed to provide awareness of services available for those who are uninsured.

#### Immigrants and Refugees

Participants expressed that undocumented persons seem terrified to seek assistance for fear of deportation. Fear of deportation also prohibits them from seeking healthcare. In addition, there is a need for increased education and outreach, which is tailored for specific cultures and available in appropriate languages.

#### **Chronically Mentally III**

Persons who are chronically mentally ill often have many health issues. There are limited mental health providers serving the community and a lack of funding to provide mental health services to low-income and uninsured individuals.

#### **Unvaccinated Children**

Unvaccinated children were also identified as a population with unmet health needs due to their risk for serious illnesses.

#### 3. Barriers

The focus group participants were asked what barriers or problems keep community residents from accessing necessary health services and improving health in their community. The following barriers were identified in no particular order.

- Stigma surrounding mental health
- Lack of financial resources limits access to medical and support services
- Complexity of the health care system impacts coordination of care
- General lack of knowledge on preventive care, health issues and insurance
- Transportation is an issue for persons with limited financial resources and elderly population

#### 4. Community Assets

When asked about the most significant assets supporting community health, focus group members mentioned the following:

#### **Strong Public Health Departments**

Participants reported that the local health departments are model health departments. The health departments were described as very engaged and active in the community and are collaboratively working with the community in health improvement efforts.

#### **Colleges and Universities**

Participants felt the number and quality of colleges and university in the community provide opportunities to train and educate medical providers.

#### Large Employers

Large employers provide access to insurance for employees. In addition, large employers are important partners in providing health education and wellness programs to employees.

#### **Strong Community Partners**

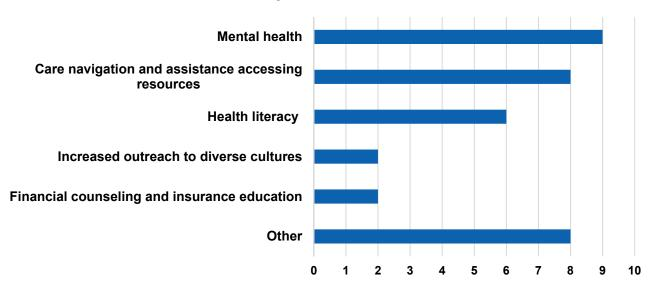
Participants noted that community cultural centers, senior centers and religious organizations provide gathering spaces and venues for community events. These and other community partners can be leveraged to provide health information and services to the community.

#### 5. Significant Health Issues

After the four areas above were discussed, participants were asked to identify those issues that were the most serious health issues facing the community. The following issues were identified. The following list of issues is not intended to indicate any ranking or priority.

- Cancer
- Diabetes
- Cardiac Disease
- Challenges with navigation of care and addressing questions
- High mental health needs
- Lack of awareness of community resources

Each participant was also asked to provide his/her opinion as to the top three issues that NorthShore should focus its community benefit investments over the next 3-5 years. The chart below summarizes their recommendations.



### **Provider Focus Group-Recommended Areas to Focus**

## **Community Input – Online Community Health Survey**

In order to develop a broad understanding of community health needs, NorthShore conducted an online community survey in January 2019. A link to the survey was distributed via e-mail, social media and word of mouth to the community-at-large. A total of 372 surveys were completed.

Of the majority of respondents, 82% identified White/Caucasian, 7% identified as Black or African American, 4% identified as Hispanic and 3% identified as Asian. The remaining 3% of respondents either identified with other racial or ethnic identities, or indicated they preferred not to answer.

#### **Respondents by Age Group:**

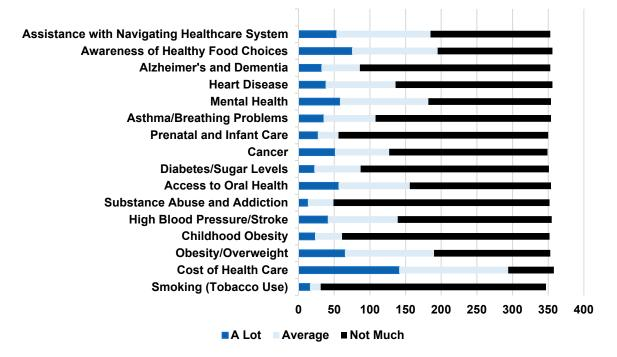
Age Group	Percent of Total Respondents
18-35	14%
36-45	18%
46-55	18%
56-65	27%
65+	23%

Persons who identify as female represented 80% of the respondents while persons who identify as male represented 20%.

The other demographics of survey respondents varied with a variety of household income levels, education and household size.

Given the reported demographics above, care should be taken with interpreting the survey results. The ethnicities, ages and gender of survey respondents do not match demographics for the CHNA Community. Specifically, the survey reached more white/Caucasians and more females compared to demographic information reported earlier in this report. Additionally fewer older adults, aged 65+, completed the survey compared to the demographics for the CHNA Community.

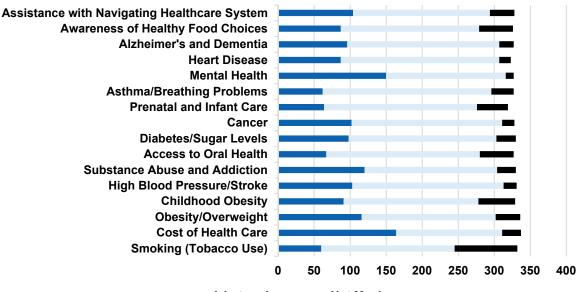
When asked "How much do these health issues affect YOU?" cost of health care, awareness of healthy food choices, obesity, mental health, and access to oral health were the issues that affected respondents most. Responses to this question are summarized on the following page.



### How much do these health issues affect YOU?

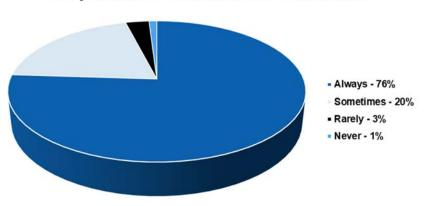
When asked to rate how the same issues impacted the community, respondents identified cost of health care, mental health, substance abuse and addiction, and obesity as the issues that affected the community most.

## How much do these health issues affect YOUR COMMUNITY?



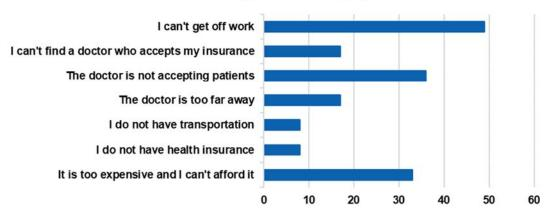
■ A Lot ■ Average ■ Not Much

When respondents were asked, "Are you able to visit a doctor when needed?" a large majority of individuals responded that they were always able to see a doctor when needed. For respondents who were unable to visit a doctor when needed, the primary reasons for not visiting a doctor included: challenges with getting off work; difficulty in finding doctors who accept new patients, and cost. Results from the survey question surrounding ability to visit a doctor when needed are shown in the charts below.



#### Are you able to visit a doctor when needed?

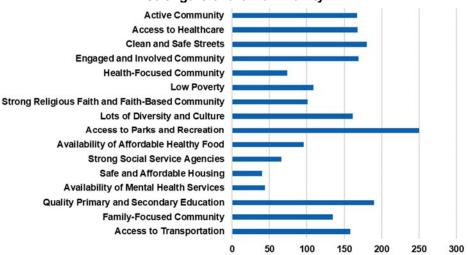
## If you are unable to visit a doctor, which of the following reasons apply?



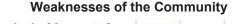
The survey asked the following two questions:

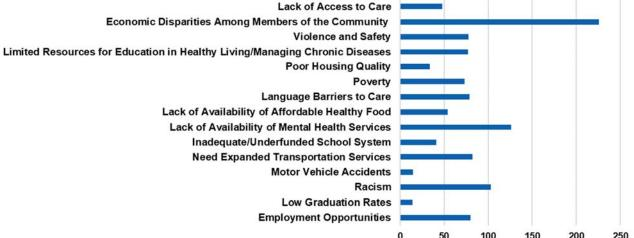
- "What do you believe are the current STRENGTHS of your community?"
- "What do you believe are the WEAKNESSES in your community?"

The survey provided predetermined responses that could be selected from the list. Respondents were instructed to mark up to five selections. It is interesting to note that over 2,100 responses were provided for strengths of the community but only 1,100 weaknesses were provided – signaling a general feeling of optimism among survey respondents. Below is a summary of strengths and weaknesses identified.

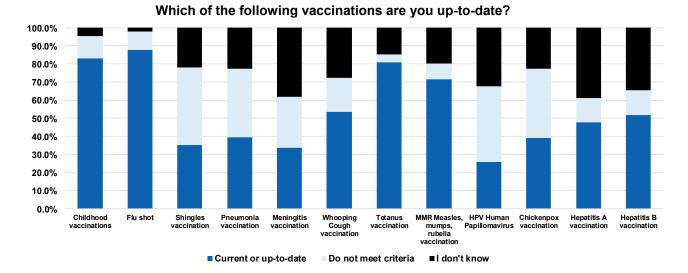


#### Strengths of the Community

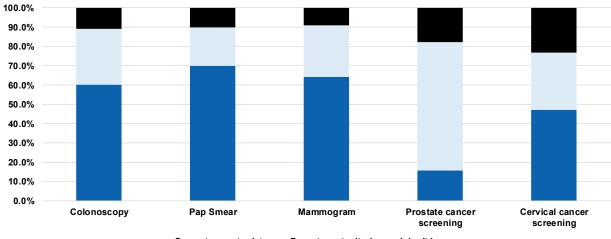




A series of survey questions were focused on gathering information regarding the community's health behaviors related to preventive vaccinations and screenings. The following three charts summarize information for these questions. As reflected in the first chart below, a high percentage of respondents do not know if they are up-to-date on vaccinations, particularly for Meningitis, Hepatitis A and Hepatitis B.



Rates for preventive screenings are reported in the chart below.

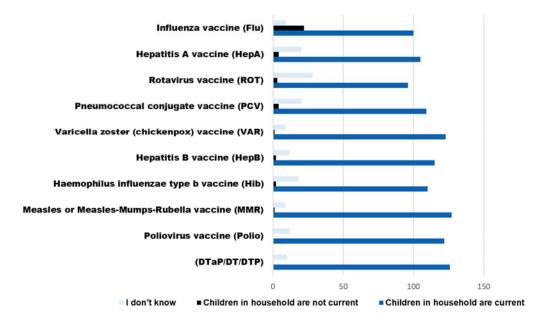


#### Which of the following preventive screenings are you up-to-date?

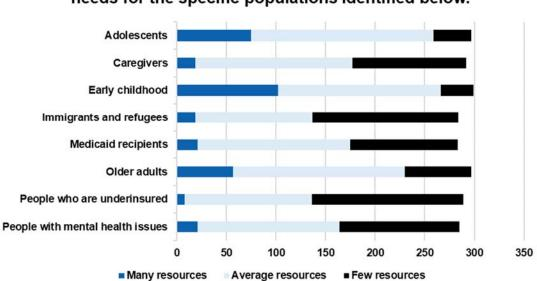
■ Current or up-to-date ■ Do not meet criteria ■ I don't know

Responses for preventive vaccinations for children indicate the community has a high percentage of children who are vaccinated. However, opportunities exist to inform and educate families on recommended vaccinations and their schedules.

## If children live in your household, please indicate whether or not they are up to date on the following preventive vaccinations.

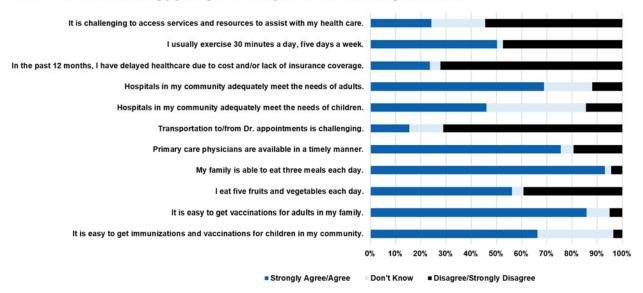


When respondents were asked to provide their opinion as to the availability of services in their community for specific populations, they indicated the community has fewest resources for immigrants and refugees, people who are underinsured and people with mental health issues.



# Please provide your opinion as to the availability of services in your community to assist with health needs for the specific populations identified below.

Below is summary of the survey results regarding specific statements regarding community health resources and health behaviors.



#### Please indicate how strongly you agree or disagree with the following statements.

Additional survey results:

- The majority of respondents, over 71%, have had a routine physical in the last year.
- When asked to provide their opinion regarding the need for more services, respondents generally agreed that additional services are needed for 1) addiction and alcohol abuse, 2) home health care services, and 3) assistance with daily activities for seniors. However, the most common answer for these questions was "Don't know" indicating respondents are unaware of available services in the community.
- When asked where you get information about health resources available in your community, participants indicated they got health information most frequently from the following sources:
  - o Health professional
  - o The internet
  - o Family and friends
  - o Hospital/medical center

## Community Input – Summary of Health Needs Assessments Conducted by Public Health Departments

Findings from community health needs assessments recently completed by the four public health departments that serve the NorthShore community are summarized below. Health needs and priorities identified through the assessments conducted by the health departments will be taken into consideration as NorthShore determines which needs it will or will not address over the next three years.

Evanston Health and Human Services Department	Lake County Health Department and <u>Community Health Center</u> Live Well Lake County Community Health	Skokie Health Department Skokie Community	Cook County Department of Public Health
EPLAN 2016-2021	Improvement Plan	2017 Health Plan	WePlan 2020
	Identified Health N	leeds	
Mental health issues Physical inactivity Obesity Problems related to aging Injury/violence Alcohol/substance abuse Smoking/tobacco use Heart disease/stroke Diabetes High blood pressure	Poor diet and inactivity Chronic diseases Substance use Safe affordable housing Older adult health Community safety Food environment Mental health Cultural sensitivity and linguistic capacity Health literacy	Aging Obesity Mental health Affordable care Access to healthcare Smoking	Aging Cancer Heart disease Diabetes Mental health Physical inactivity Poor diet High blood pressure
	Priorities		
Mental Health Violence	Cardiovascular Disease and Hypertension Behavioral Health	Healthy Active Living Social and Psychological Support	Health Equity Chronic Disease
Obesity	Obesity Diabetes	Social Determinants of Health Access to Healthcare	Behavioral Health

## **Community Resources**

The availability of health care resources is a critical component to the health of a county's residents and a measure of the soundness of the area's health care delivery system. An adequate number of health care facilities and health care providers are vital for sustaining a community's health status. Fewer health care facilities and health care providers not only impact the access to services but also the timely delivery of services.

#### **Hospital Facilities**

Hospital Facility	Address	City	State	Zip Code	Telephone Number
Advocate Condell Medical Center	801 South Milwaukee Avenue	Libertyville	IL	60048	847-362-2900
Advocate Lutheran General Hospital	1775 Dempster Street	Park Ridge	IL	60068	847-723-2210
Advocate Good Shepherd Hospital	450 West Highway 22	Barrington	IL	60010	847-381-0123
Cancer Treatment Centers of America, Midwestern					
Regional Medical Center	2520 Elisha Avenue	Zion	IL	60099	844-540-9842
Lake Behavioral Hospital	2615 Washington Street	Waukegan	IL	60085	855-990-1900
NorthShore University HealthSystem Evanston Hospital	2650 Ridge Avenue	Evanston	IL	60201	847-570-2000
NorthShore University HealthSystem Glenbrook Hospital	2100 Pfingsten Road	Glenview	IL	60026	847-657-5800
NorthShore University HealthSystem Highland Park	-				
Hospital	777 Park Avenue	Highland Park	IL	60035	847-432-8000
NorthShore University HealthSystem Skokie Hospital	9600 Gross Point Road	Skokie	IL	60076	847-677-9600
Northwest Community Hospital	800 West Central Road	Arlington Heights	IL	60005	847-618-1000
Northwestern Lake Forest Hospital	1000 North Westmoreland Road	Lake Forest	IL	60045	847-234-5600
Presence Holy Family Medical Center	100 North River Road	Des Plaines	IL	60016	847-297-1800
Presence Saint Francis Medical Center	355 Ridge Avenue	Evanston	IL	60202	847-316-4000
Vista Health System	1324 N. Sheridan Road	Waukegan	IL	60085	847-360-3000

#### **Health Departments**

Health Department	Address	City	State	Zip Code	Telephone Number
Chicago Department of Public Health	333 South State Street	Chicago		60604	312-747-2374
6		0	IL 		
Cook County Department of Public Health	15900 South Cicero Avenue	Oak Forest	IL	60452	708-633-4000
Evanston Health Department	2100 Ridge Avenue	Evanston	IL	60201	847-448-4311
Village of Skokie Health Department	5127 Oakton Street	Skokie	IL	60077	847-673-0500
Lake County Health Department	3010 Grand Avenue	Waukegan	IL	60085	847-377-8000

#### **Mental Health Treatment Facilities**

Mental Health Facility	Address	City	State	Zip Code	Telephone Number
Alexian Bros Center for Mental Health	3436 North Kennicott Avenue	Arlington Heights	IL	60004	847-952-7460
Allendale Association	5465 Grand Avenue	Gumee	IL	60031	847-356-3322
Behavioral Health Services for Lake County	3010 Grand Avenue	Waukegan	IL	60085	847-377-8950
Chicago Behavioral Hospital	555 Wilson Lane	Des Plaines	IL	60016	847-768-5430
Chicago Lakeshore Hospital	4720 North Clarendon Street	Chicago	IL	60640	773-878-9700
Chicago Lakeshore Hospital	4840 North Marine Drive	Chicago	IL	60640	773-878-9700
Children's Home/Aid Society	1101 Washington Street	Evanston	IL	60202	847-866-3800
Comm Counseling Center of Chicago	4740 North Clark Street	Chicago	IL	60640	773-769-0205
Heartland Alliance Health	1015 West Lawrence Avenue	Chicago	IL	60640	773-275-2586
Holbrook Counseling Center	998 East Maple Street	Mundelein	IL	60060	847-566-5168
ndependence Center Inc	2025 Washington Street	Waukegan	IL	60085	847-360-1020
Josselyn Center	405 Central Avenue	Winnetka	IL	60093	847-441-5600
_ake County Group Home	2410 Belvidere Road	Waukegan	IL	60085	847-377-8686
_ake County Health Dept	18698 West Peterson Road	Libertyville	IL	60048	847-377-8855
awrence Center for Outpatient Servs	850 West Lawrence Avenue	Chicago	IL	60640	773-907-4622
_awrence Hall	4833 North Francisco Avenue	Chicago	IL	60625	773-769-3500
Lutheran Social Services of Illinois	4840 West Byron Street	Chicago	IL	60641	773-282-7800
MacNeal Hospital	3249 South Oak Park Avenue	Berwyn	IL	60402	708-783-3140
Methodist Hospital of Chicago	5025 North Paulina Street	Chicago	IL	60640	773-271-9040
Metropolitan Family Services	5210 Main Street	Skokie	IL	60077	847-425-7500
Northwest Community Hospital	901 West Kirchoff Road	Arlington Heights	IL	60005	847-618-4100
Pillars	6918 Windsor Avenue	Berwyn	IL	60402	708-745-5277
Portrait Health Centers	175 East Hawthorn Parkway	Vernon Hills	IL	60061	847-868-3435
Presence Behavioral Health	355 Ridge Avenue	Evanston	IL	60202	847-316-6262
SunCloud Health	40 Skokie Boulevard	Northbrook	IL	60062	866-729-1012
Thrive Counseling Center	120 South Marion Street	Oak Park	IL	60302	708-383-7500
Trilogy Inc	1400 West Greenleaf Avenue	Chicago	IL	60626	773-508-6100
Turning Point Behav Health Center	8324 Skokie Boulevard	Skokie	IL	60077	847-933-0051
Zion Apartment Program/CILA	2905 Willow Lane	Zion	IL	60099	847-377-4970

Data Source: www.sahmhsa.gov (February, 2019)

#### Substance Abuse Centers

Substance Abuse Treatment Facility	Address	City	State	Zip Code	Telephone Number
A Rincon Family Services	3413 North Milwaukee Avenue	Chicago	IL	60641	773-564-9070
A Safe Haven	7349-7355 North Damen Avenue	Chicago	IL	60645	312-372-6707
Addictions Associates Therapy Inc	322 Peterson Road	Libertyville	IL	60048	847-549-0083
Adult Counseling Center Inc	415 East Golf Road	Arlington Heights	IL	60005	847-593-6201
Alexian Brothers	826 North Avenue	Waukegan	IL	60085	847-782-8015
Alliance Behavioral Services Inc	4715 West Belmont Avenue	Chicago	IL	60641	773-777-8635
Alternatives Inc	4730 North Sheridan Road	Chicago	IL	60640	773-506-7474
Arbor Counseling Center	1401 McHenry Road	Buffalo Grove	IL	60089	847-913-0393
Arden Shore Child and Family Services	329 North Genesee Street	Waukegan	IL	60085	847-623-1730
Arlington Center for Recovery LLC	1655 South Arlington Heights Road	Arlington Heights	IL	60005	847-427-9680
Association for Multicultural	6650 North Northwest Highway	Chicago	IL	60631	773-313-3757
Avance Inc	4765 North Lincoln Avenue	Chicago	IL	60625	773-293-1770
Behavior Services Center	8707 Skokie Boulevard	Skokie	IL	60077	847-673-8577
Behavioral Services Center	25975 Diamond Lane Road	Mundelein	IL	60060	847-929-4068
Bobby Buonauro Clinic Inc	1029 West Howard Street	Evanston	IL	60202	847-869-1808
Brightside Clinic	333 Skokie Boulevard	Northbrook	IL	60062	224-205-7866
Captain James A Lovell FHCC	3001 Green Bay Road	North Chicago	IL	60064	224-610-4673
Chicago Lakeshore Hospital	4840 North Marine Drive	Chicago	IL	60640	773-878-9700
Chicago Treatment and Counseling Center	4453 North Broadway Avenue	Chicago	IL	60640	773-506-2900
Compass Addiction Trt Center LLC	60 Revere Drive	Northbrook	IL	60062	224-306-1879
Counseling Center of Illinois Inc	115 South Wilke Road	Arlington Heights	IL	60005	773-777-6767
Counseling Center of Illinois Inc	2700 Patriot Boulevard	Glenview	IL	60026	773-777-6767
DUI Alternatives Treatment Center Inc	5250 Old Orchard Road	Skokie	IL.	60077	847-983-3700
DUI and Addiction Counseling Center	333 East Route 83	Mundelein	IL	60060	847-949-4596
DUI Counseling Center	2334 West Lawrence Avenue	Chicago	IL	60625	773-271-4858
DUI Counseling Center Inc	1098 South Milwaukee Avenue	Wheeling	IL	60090	847-459-8879
DUI Csl Center/Wilke Commons	17 North Wilke Road	Arlington Heights	IL	60005	847-632-1740
Family Behavioral Health Clinic	1455 East Golf Road	Des Plaines	IL	60016	847-390-3004
Family Guidance Centers Inc	484 Lee Street	Des Plaines	IL	60016	847-827-7517
Family Recovery Centers LLC	900 North Shore Drive	Lake Bluff	IL	60044	847-457-6730
Footprints to Recovery	3265 North Arlington Heights Road	Arlington Heights	IL	60004	855-628-2899
Gateway Foundation Inc	222 South Greenleaf Street	Gumee	IL	60031	847-473-6233
Hanul Family Alliance	1166 South Elmhurst Road	Mount Prospect	IL IL	60056	847-439-5195
5	1015 West Lawrence Avenue		IL	60640	773-275-2586
Heartland Alliance Health	100 North River Road	Chicago Des Plaines	IL IL	60040	847-298-9355
Holy Family Medical Center			IL IL		
Howard Brown Health Center	6500 North Clark Street	Chicago		60626	773-388-1600
JEM Treatment Inc	2424 Washington Street	Waukegan	IL 	60085	847-336-7733
Lake County Health Dept/CHC	24647 North Milwaukee Avenue	Vernon Hills	IL 	60061	847-377-7950
Lake County Health Dept/CHC	3002 Grand Avenue	Waukegan	IL 	60085	847-377-8200
Lake County Substance Abuse Prog	3004 Grand Avenue	Waukegan	IL.	60085	847-377-8120
Latino Treatment Center	3434 West Peterson Avenue	Chicago	IL 	60659	773-465-1161
Lifeline Counseling Center Inc	3330 Dundee Road	Northbrook	IL 	60062	847-832-0047
LSSI Northwest Suburban OP	415 West Golf Road	Arlington Heights	IL.	60005	847-640-7954
Lutheran Social Services of Illinois	5517 North Kenmore Avenue	Chicago	IL.	60640	773-275-7962
Maryville Acad/Des Plaines Campus	1150 North River Road	Des Plaines	IL	60016	847-294-1999
NICASA Bridgehouse	3016 Grand Avenue	Waukegan	IL	60085	847-662-4124
Nicasa NFP	1724 1st Street	Highland Park	IL	60035	847-433-1303
Nicasa NFP	1401 South Lake Street	Mundelein	IL	60060	847-546-6450
Nicasa NFP	2031 Dugdale Road	North Chicago	IL	60064	847-785-8660
Nicasa NFP	31979 North Fish Lake Road	Round Lake	IL	60073	847-546-6450
Nicasa NFP	1113 Greenwood Avenue	Waukegan	IL	60087	847-244-4434
Nicasa NFP	2900 North Main Street	Buffalo Grove	IL	60089	847-634-6422
NorthShore University HealthSystem, Evanston Hospital	2650 Ridge Avenue	Evanston	IL	60201	847-570-3100
Northwest Community Healthcare	901 West Kirchoff	Arlington Heights	IL	60005	847-618-2700
OMNI Youth Services	1111 West Lake Cook Road	Buffalo Grove	IL	60089	847-353-1500
OMNI Youth Services Inc	210 North Wolf Road	Wheeling	IL	60090	847-353-1500
PEER Services Inc	3633 West Lake Avenue	Glenview	IL	60026	847-657-7337
PEER Services Inc	906 Davis Street	Evanston	IL	60201	847-492-1778
Polish American Association	3834 North Cicero Avenue	Chicago	IL	60641	773-282-8206
Relapse Prevention Counseling Center	1330 Webford Street	Des Plaines	IL	60016	847-824-2475
Renacer Latino Inc	4255 Commercial Way	Glenview	IL	60025	847-336-7302
Renacer Latino Inc	620 Washington Street	Waukegan	IL	60085	847-336-7302
Renaissance Center for Counseling	2101 South Arlington Heights Road	Arlington Heights	IL	60005	847-800-3105
Rosecrance Inc	701 Lee Street	Des Plaines	IL	60016	815-391-1000
	1460 Market Street	Des Plaines	IL	60016	847-813-2558
Soft Landing Recovery	1400 Martor Otroot				
	40 Skokie Boulevard	Northbrook	IL	60062	847-908-1505
Soft Landing Recovery		Northbrook Chicago	IL IL	60062 60640	847-908-1505 773-784-1111
Soft Landing Recovery SunCloud Health SC Sundance Methadone Trt Ctr	40 Skokie Boulevard	Chicago		60640	773-784-1111
Soft Landing Recovery SunCloud Health SC	40 Skokie Boulevard 4545 North Broadway Street		IL		

Data Source: www.sahmhsa.gov (February, 2019)

#### Federally Qualified Health Centers (FQHC's)

Federally Qualified Health Center	Address	City	State	Zip Code
Access Mount Prospect Family Health Center	1715 West Algonquin Road	Mount Prospect	IL	60056
Access Arlington Heights Family Health Center	121 South Wilkie Road	Arlington Heights	IL	60005
Access at Saint Francis Health Center	7464 North Clark Street	Chicago	IL	60626
Access Elk Grove Village Family Health Center	800 Biesterfield Road	Elk Grove Village	IL	60007
Access Northwest Family Health Center	1120 North Arlington Heights Road	Arlington Heights	IL	60004
Asian Human Services Family Health Center	2820 West Peterson Avenue	Chicago	IL	60640
Asian Human Services Family Health Center Niles	8565 West Dempster Street	Niles	IL	60714
Asian Human Services Family Health Center	8800 Lockwood Avenue	Skokie	IL	60077
Erie Amundsen School Based Health Center	5110 North Damen Avenue	Chicago	IL	60625
Erie Evanston Health Center	1285 Hartrey Avenue	Evanston	IL	60202
Erie Family Health Center	4745-47 North Kedzie Avenue	Chicago	IL	60625
Erie Foster Avenue Health Center	5215 North California Avenue	Chicago	IL	60625
Erie Waukegan Health Center	2323 Grand Avenue	Waukegan	IL	60085
Evanston Family Health Center	1723 Howard Street	Evanston	IL	60202
Evanston Rogers Park Family Health Center	1550 West Howard Street	Chicago	IL	60626
Genesis Center	1 North Broadway Street	Des Plaines	IL	60016
Hamdard - Chicago	1542 West Devon Avenue	Chicago	IL	60660
Heartland Health Center - Albany Park	3737 West Lawrence Avenue	Chicago	IL	60625
Heartland Health Center - Broadway	5710 North Broadway Street	Chicago	IL	60660
Heartland Health Center - Devon	1300 West Devon Avenue	Chicago	IL	60660
Heartland Health Center - Rogers Park	2200 West Touhy Avenue	Chicago	IL	60640
Heartland Health Center - Wilson	845 West Wilson Avenue	Chicago	IL	60640
Howard Brown Health Center	6500 North Clark Street	Chicago	IL	60626
Howard Brown Health Center at TPAN	5537 North Broadway Street	Chicago	IL	60640
_ake County Health Department - Community Health Center	1819 27th Street	Zion	IL	60099
ake County Health Department - Community Health Center	3010 Grand Avenue	Waukegan	IL	60085
ake County Health Department - Community Health Center	2400 Belvidere Road	Waukegan	IL	60085
Libertyville Behavioral Health Home	18698 Peterson Road	Libertyville	IL	60048
McHenry Community Health Center	3901 Mercy Drive	McHenry	IL	60050
NorthShore Health Center	1840 Greenbay Road	Highland Park	IL	60035

Data Source: U.S. Department of Health & Human Services, Center for Medicare & Medicaid Services, Provider of Services File: March 2018.

#### **Skilled Nursing Facilities**

Skilled Nursing Facility	Address	City	State	Zip Code
Alden Des Plaines Rehabilitation and Healthcare Center	1221 East Golf Road	Des Plaines	IL	60016
Alden Estates of Evanston	2520 Gross Point Road	Evanston	IL	60201
Alden Estates of Northmoor	5831 North Northwest Highway	Chicago	IL	60631
Alden Estates of Skokie	4626 Old Orchard Road	Skokie	IL	60076
Alden Lakeland Rehabilitation and Healthcare Center	820 West Lawrence Avenue	Chicago	IL	60640
Alden North Shore Rehabilitation and Healthcare Center	5050 West Touhy Avenue	Skokie	IL	60077
Ambassador Nursing and Rehabilitation Center	4900 North Bernard Street	Chicago	IL	60625
Aperion Care Evanston	1300 Oak Avenue	Evanston	IL	60201
Aperion Care Highwood	50 Pleasant Avenue	Highwood	IL	60040
Astoria Place Living and Rehabilitation	6300 North California Avenue	Chicago	IL	60659
Avantara Long Grove	1666 Checker Road	Long Grove	IL	60047
Avanti Wellness and Rehabilitation	6840 West Touhy Avenue	Niles	IL	60714
Beacon Health Center	4538 North Beacon	Chicago	IL	60640
Bella Terra Morton Grove	8425 Waukegan Road	Morton Grove	IL	60053
Birchwood Plaza	1426 West Birchwood	Chicago	IL	60626
Buckingham Pavilion	2625 West Touhy Avenue	Chicago	IL	60645
Cambridge Nursing and Rehabilitation Center	9615 North Knox Avenue	Skokie	IL	60076
Chalet Living and Rehabilitation	7350 North Sheridan Road	Chicago	IL	60626
Citadel Care Center-Wilmette	432 Poplar Drive	Wilmette	IL	60091
Clark Manor	7433 North Clark Street	Chicago	IL	60626
Continental Nursing and Rehabilitation Center	5336 North Western Avenue	Chicago	IL	60625
Dobson Plaza	120 Dodge Avenue	Evanston	IL	60202
Elston Nursing and Rehabilitation Center	4340 North Keystone Avenue	Chicago	IL	60641
Foster Health and Rehabilitation Center	2840 West Foster Avenue	Chicago	IL	60625
Generations at Regency	6631 Milwaukee Avenue	Niles	IL.	60714
Glen Bridge North and Rehabilitation Centre	8333 West Golf Road	Niles	IL.	60714
Glen Saint Andrew Living Community	7000 North Newark Avenue	Niles	IL	60714
Glencrest Healthcare and Rehabilitation Center	2451 West Touhy Avenue	Chicago	IL	60645
Glenview Terrace Nursing Center	1511 Greenwood Road	Glenview	IL	60025
Grosse Pointe Manor	6601 West Touhy Avenue	Niles	IL	60714
The Grove at the Lake	2534 Elim Avenue	Zion	IL	60099
Harmony Nursing and Rehabilitation Center	3919 West Foster Avenue	Chicago	IL	60625
Helia Healthcare of Zion	1805 27th Street	Zion	IL	60099
Lakefront Nursing and Rehabilitation Center	7618 North Sheridan Road	Chicago	IL	60626
Landmark of Des Plaines Rehabilitation	9300 Ballard Road	Des Plaines	IL	60016
Lieberman Geriatric Health Center	9700 Gross Point Road	Skokie	IL	60076
Methodist Hospital of Chicago	5025 North Paulina Street	Chicago	IL	60640
The Mosaic of Lakeshore	7200 North Sheridan Road	Chicago	IL	60626
Niles Nursing and Rehabilitation Center	9777 Greenwood Avenue	Niles	IL IL	60714
Pavilion of Highland Park	50 Pleasant Avenue	Highwood	IL	60040
Peterson Park Health Care Center	6141 North Pulaski Road	Chicago	IL	60646
Rosewood Care Center Northbrook	4101 Lake Cook Road	Northbrook	IL	60062
Symphony of Buffalo Grove	150 North Weiland Road	Buffalo Grove	IL IL	60082
Uptown Health Center	4920 North Kenmore Avenue	Chicago	IL IL	60640
Warren Barr North Shore	2773 Skokie Valley Road	Highland Park	IL IL	60040
The Waterford Care Center	7445 North Sheridan Road	Ũ	IL IL	60626
	1415 West Foster Avenue	Chicago		60626 60640
Wesley Place Winchester House	1415 West Foster Avenue 1125 North Milwaukee Avenue	Chicago Libertyville	IL IL	60640 60048
	120 NOLLI MIIWAUKEE AVEILUE		IL	00040

Data Source: US Department of Health & Human Services, Center for Medicare & Medicaid Services, Provider of Services File: March 2018.

#### **Hospice Services**

Hospice Provider	Address	City	State	Zip Code
Rainbow Hospice and Palliative Care	1550 Bishop Court	Mount Prospect	IL	60056
NorthShore University HealthSystem Home and Hospice	4901 Searle Parkway	Skokie	IL	60077
Midwest Palliative and Hospice Care Center	2050 Claire Court	Glenview	IL	60025
Northwest Community Hospice	800 West Central Road	Arlington Heights	IL	60005
Saint Francis Hospice	355 Ridge Avenue	Evanston	IL	60202
Star Hospice	1790 Nations Drive	Gurnee	IL	60031
Samaritan Care	3130 Commercial Avenue	Northbrook	IL	60062
Condell Medical Center Hospice	115 West Church Street	Libertyville	IL	60048
Seasons Hospice and Palliative Care	606 Potter Road	Des Plaines	IL	60016
Heartland Home Health Care and Hospice	2100 Sanders Road	Northbrook	IL	60062
Hospice of Highland Park Hospital	718 Glenview Avenue	Highland Park	IL	60035
Hospice Services of Presbyterian Homes	3200 Grant Street	Evanston	IL	60201
Odyssey Healthcare of Chicago	415 West Golf Road	Arlington Heights	IL	60005
Kindred Hospice	85 West Algonquin Road	Arlington Heights	IL	60005
Loving Hands Hospice	6535 North Olmstead Avenue	Chicago	IL	60631
Integrated Palliative and Hospice	900 Technology Way	Libertyville	IL	60048
V Care Hospice Services of Illinois	3100 Dundee Road	Northbrook	IL	60062
Chicago Family Hospice Care	3500 West Peterson Avenue	Chicago	IL	60659
Evergreen Hospice Care Inc	6067 Dempster Street	Morton Grove	IL	60053
Brookdale Hospice	8975 W Gold Road	Niles	IL	60714
Meridian Palliative and Hospice Care Services	4 North Deer Point Drive	Hainesville	IL	60030
Suncrest Hospice Illinois	5750 Old Orchard Road	Skokie	IL	60077
United Hospice	8340 Lincoln Avenue	Skokie	IL	60077

Data Source: U.S. Department of Health & Human Services, Center for Medicare & Medicaid Services, Provider of Services File: March 2018.

## **Prioritization of Identified Health Needs**

Priority setting is a required step in the community benefit planning process. The Internal Revenue Service regulations indicate that the CHNA must provide a prioritized description of the community health needs identified through the CHNA and include a description of the process and criteria used in prioritizing significant health needs.

The following data was assessed to identify health needs for the community:

#### **Socioeconomic Indicators**

- Household Income and Poverty
- Employment
- Insurance Coverage
- Educational Attainment

#### Community Health Status Indicators

- Leading Causes of Death
- Community Health Status Indicators

#### **Primary Data**

- Community Leader Focus Group
- Provider Focus Group
- Community Health Survey

#### **Other Sources**

 Community Health Needs Assessments Conducted by Local Health Departments in NorthShore's Community The following community health issues have been identified for NorthShore in rank order:

#### External Factors Impacting Community Health

- Access to Behavioral Health
- Health Literacy and Navigating the Health Care Environment
- Access and Coordination of Care (affordability, education, transportation, specialty care, cultural competency)
- Access to Healthy, Affordable Food
- Substance Abuse
- Access to Oral Health
- Violence

#### **Disease Conditions**

- Behavioral Health (mental health and substance abuse, psychiatry and community based services)
- Chronic Risk Factors (prevention and management of obesity, tobacco use, hypertension)
- Alzheimer's/Dementia (prevention, management, caregiver support, long-term care)
- Oral Health
- Diabetes
- Cardiovascular Disease and Stroke
- Cancer
- Lung Health
- Maternal and Child Health (infant mortality, low birth weight)

Using findings obtained through the collection of primary and secondary data, NorthShore completed a summary of key findings for each identified health need.

	Secondary Data for NorthShore CHNA Community (51 zip codes)	Community Leader Focus Group	Provider Focus Group	Community Health Survey	Evanston Health Department	Lake County Health Department	Village of Skokie Health Department	Cook County Department of Public Health
Access to Behavioral Health		Adult and mental health services and resources was the #1 recommended priority from community leaders.	<ul> <li>Identified as a significant health issue in the community.</li> <li>Mental health was #1 recommended priority.</li> </ul>	<ul> <li>Mental health identified as an issue that impacts the community most.</li> <li>Lack of available mental health services was identified as one of the biggest weaknesses in the community.</li> </ul>	<ul> <li>10% of survey respondents answered there was a time in the last 12 months when they needed mental health treatment but didn't get it.</li> <li>Mental Health Issues were the #1 biggest perceived health issue on community survey.</li> </ul>	<ul> <li>Health Priority 2016-2021.</li> <li>18% of Lake County adults have been diagnosed with depression.</li> <li>19.2% of US adults with mental illness also have a substance abuse disorder.</li> </ul>	Health Plan.	Health priory for 2020 WePlan.
Health Literacy and Navigating the Health Care Environment		<ul> <li>The community has a need for increased education on preventive care, insurance and available medical services for low- income and uninsured.</li> <li>Centralized centers are needed in the community to provide information on and assistance with accessing social support services.</li> <li>Community leaders identified issues with navigating the healthcare and insurance systems as a significant barrier to accessing health care.</li> </ul>	<ul> <li>Participants expressed there is a need for education and training on preventive care, health issues and insurance.</li> <li>Lack of awareness of community resources was noted as a significant health issue in the community.</li> <li>Participants highlighted many issues and barriers with navigating the health system.</li> <li>Care navigation and assistance accessing resources was #1 recommended priority.</li> </ul>	<ul> <li>Answers to questions on community survey surrounding vaccinations and preventive screenings indicate there is a need for education.</li> <li>When asked to provide their opinion regarding available resources for addiction and alcohol abuse, home health services and daily activities for seniors, the majority of respondents answered "I don't know."</li> </ul>		Identified Health Need on CHNA.		

	Secondary Data for NorthShore CHNA Community (51 zip codes)	Community Leader Focus Group	Provider Focus Group	Community Health Survey	Evanston Health Department	Lake County Health Department	Village of Skokie Health Department	Cook County Department of Public Health
Access and Coordination of Care	<ul> <li>The rate of primary care physicians per 100,000 population is favorable to state and national averages.</li> <li>Illinois is ranked 10th among 50 states for the number of primary care physicians. (AHR 2017)</li> <li>Preventable hospital events are favorable to state and national averages.</li> </ul>	<ul> <li>Access (financial assistance, mobile medicine and referral assistance was the 2nd most recommended priority from community leaders.</li> <li>Community leaders expressed that efforts are needed to further develop relationships with immigrant and refugee populations and provide culturally competent care.</li> </ul>	<ul> <li>Focus group participants noted challenges with access to specialists.</li> </ul>	Cost of healthcare identified as the issue that impacts the community most.	<ul> <li>52% of 2015 Health Survey respondents answered yes to having one person as their personal doctor or healthcare providers. This is much lower than state and national averages.</li> </ul>		<ul> <li>Health Priority 2017 Health Plan.</li> <li>11% of Skokie residents who completed the 2016 Community Health Survey still found it difficult to access medical care. Dental care was the most difficult to access.</li> </ul>	
Access to Healthy, Affordable Food	<ul> <li>The rate of SNAP authorized food stores is significantly less than state and national averages.</li> <li>452,413 persons live in food deserts in the NorthShore community.</li> </ul>			<ul> <li>40% of survey respondents indicated they did not eat five fruits and vegetables each day.</li> </ul>	<ul> <li>79% of survey respondent indicated it was very easy to get fresh produce.</li> </ul>		<ul> <li>Health Priority 2017 Health Plan.</li> <li>Cost of fruits and vegetables was indicated as a barrier limiting the servings of fruits and vegetable consumed per day.</li> </ul>	
Substance Abuse		<ul> <li>Participants noted increasing rates of substance abuse and deaths related to drug overdose.</li> </ul>		<ul> <li>Substance abuse identified as an issue that impacts the community most.</li> </ul>				
Oral Health	<ul> <li>Access to dentists is favorable to state and national averages.</li> <li>13.8% (over 540,000 persons) of Cook County residents have poor dental health.</li> </ul>	<ul> <li>Participants noted an increasing need for adult dentistry services that are affordable.</li> </ul>						

	Secondary Data for NorthShore CHNA Community (51 zip codes)	Community Leader Focus Group	Provider Focus Group	Community Health Survey	Evanston Health Department	Lake County Health Department	Village of Skokie Health Department	Cook County Department of Public Health
Violence	<ul> <li>In the past two years, violent crime increased 15% from 380 to 436 offenses per 100,000 population for the State of Illinois. (AHR 2017)</li> <li>Cook County's Homicide rate is significantly higher than state and national averages.</li> </ul>				<ul> <li>Priority Health Issue 2016-2021.</li> <li>Injury/violence was the #5 biggest perceived health issue on community survey.</li> </ul>			
Chronic Risk Factors	<ul> <li>54.70% or 96,126 of Medicare beneficiaries in the CHNA have high blood pressure.</li> </ul>			Obesity identified as an issue that impacts the community most.	<ul> <li>Priority Health Issue 2016-2021.</li> <li>Physical Inactivity and Obesity were the #2 and #3 biggest perceived health issues on community survey.</li> </ul>	<ul> <li>Health Priority 2016-2021.</li> <li>Approximately 320,000 of Lake County adults are overweight or obese.</li> </ul>		Health priory for 2020 WePlan.
Alzheimer's/Dementia		<ul> <li>Issues with aging population were identified as a significant health issue.</li> </ul>			<ul> <li>Problems related to aging was the #4 biggest perceived health issue on community survey.</li> </ul>			
Diabetes	<ul> <li>Illinois is ranked 23rd of 50 states for rates of diabetes. (AHR 2017)</li> <li>45,669 Medicare beneficiaries in the CHNA Community have diabetes.</li> </ul>		<ul> <li>Identified as a significant health issue.</li> </ul>			<ul> <li>Health Priority 2016-2021.</li> <li>6% of Lake County adults have been diagnosed with diabetes and 14% of Lake County adults have been diagnosed with pre-diabetes.</li> </ul>		

	Secondary Data for NorthShore CHNA Community (51 zip codes)	Community Leader Focus Group	Provider Focus Group	Community Health Survey	Evanston Health Department	Lake County Health Department	Village of Skokie Health Department	Cook County Department of Public Health
Cardiovascular Disease and Stroke	<ul> <li>45,258 Medicare beneficiaries in the CHNA Community have heart disease.</li> </ul>					<ul> <li>Health Priority 2016-2021.</li> <li>35% (181,000) of Lake County adults have been diagnosed with hypertension.</li> <li>Cardiovascular Disease accounts for 25% of all deaths in Lake County.</li> </ul>		
Cancer	<ul> <li>Cancer death rates for the CHNA Community are higher than national averages.</li> </ul>		<ul> <li>Identified as a significant health issue.</li> </ul>					
	<ul> <li>Cancer screening rates are favorable to state and national rates for mammograms, colorectal cancer screenings and prostate cancer screenings.</li> </ul>							
Maternal and Child Health	<ul> <li>Infant Mortality for Cook County is higher than state and national averages. Lake County's rate is lower than state and national averages.</li> </ul>							

Health needs were prioritized with input from a broad base of members of NorthShore's Leadership Team.

Based on the information gathered through this CHNA and the prioritization process described above, NorthShore chose the needs below to address over the next three years.

#### **External Factors Impacting Community Health**

- Access to Behavioral Health
- Health Literacy and Navigating the Health Care Environment
- Access and Coordination of Care (affordability, education, transportation, specialty care, cultural competency)
- Substance Abuse

#### **Disease Conditions**

- Behavioral Health (mental health and substance abuse, psychiatry and community based services)
- Chronic Risk Factors (prevention and management of obesity, tobacco use, hypertension)
- Alzheimer's/Dementia (prevention, management, caregiver support, long-term care)
- Oral Health
- Diabetes
- Cardiovascular Disease and Stroke
- Cancer
- Lung Health
- Maternal and Child Health (infant mortality, low birth weight)

NorthShore does not have resources to respond to the needs listed below, but will work to address them through community collaboration and support.

- Access to Healthy, Affordable Food
- Access to Oral Health
- Violence

Opportunities for health improvement exist in each area listed above. NorthShore will work to identify areas where NorthShore can most effectively focus its resources to have significant impact and develop an Implementation Strategy for 2020-2022.

# **Evaluation of the Impact of Actions Taken Since the Last CHNA**

NorthShore implements a three-fold strategy to address the identified health needs of the communities that it serves as follows.

- 1. Community benefits programs and partnerships will address a need identified in the community health needs assessment (CHNA) conducted by NorthShore. If an identified health need is not to be addressed by NorthShore, rationale will be provided.
- 2. Community benefits programs, initiatives and partnerships will address a need requested by the community.
- Community benefits programs, initiatives and partnerships will be aligned with the guiding principles outlined in Advancing the State of the Art of Community Benefits for Nonprofit Hospitals. The guiding principles are: Disproportionate Unmet Health-Related Needs; Primary Prevention; Seamless Continuum of Care; and, Build Community Capacity and Community Collaboration.

NorthShore places priority on providing community benefits and services in the communities located nearest to our hospitals, where we believe we have the greatest capacity and responsibility to serve.

Community health needs data is used in NorthShore's annual planning processes. Stakeholder participation is critical and influences NorthShore's prioritization and execution of its community benefits programs. In addition, collaboration with local leadership allows NorthShore to detect urgent and growing needs that may be under-represented or absent from aggregate data, in a timely and effective manner. Lastly, collaboration with local leaders has facilitated the development of programs and partnerships to provide real time solutions to critical health challenges.

Overview of Anticipated Impact: For the fiscal year 2016 CHNA and Implementation Strategy, NorthShore evaluated the anticipated impact of the initiatives listed for each hospital outlined in the strategic plan by collecting data on how many individuals utilized components of the initiative. Measurement of the impact will also be assessed by gathering ongoing feedback from the hospitals' Community Advisory Committees, senior leadership and physician leadership.

In accordance with Internal Revenue Code \$501(r) and final regulations outlined in \$1.501(r)-3(b)(6)(i)(F), NorthShore presents the following review and evaluation of implementation activities carried out over the past two years related to the fiscal year 2016 CHNA and Implementation Strategy (2016-2018). The table below lists the initiatives based out of the Evanston Hospital campus, which addressed the health needs identified in the NorthShore 2015 CHNA.

- 1. Initiatives identified by named hospital are managed from that site
- 2. Corporate/System initiatives are applied to all four NorthShore hospitals
- 3. Financial contributions to community organizations correlate as indirect impact to identified community health needs

Initiative	Community Heal	th Need Assessed	Outcomes/Individuals Served
The <b>Community Health Center</b> plans to continue to provide medical care to adults and children who lack private medical insurance. Medical services include, but are not limited to: Primary Care, Obstetrics/Gynecology, General Surgery, Orthopedics, Diabetes Education and Podiatry.	Access and Coordination of Care Chronic Disease Risk Factors Behavioral Health Cardiovascular Disease/Stroke Cancer	Diabetes Oral Health Alzheimer's/Dementia Lung Health Maternal and Child Health Community Request	Evanston Hospital's Community Health Center provided <b>11,000</b> adult patients with <b>40,000</b> visits.
<b>Emergency Departments</b> within NorthShore are staffed 24/7 with physicians, nurses and technicians who are trained to respond to medical emergencies. Evanston Hospital plans to continue to provide Level 1 trauma services.	Access and Coordination of Care Chronic Disease Risk Factors Behavioral Health Cardiovascular Disease/Stroke Cancer	Diabetes Oral Health Alzheimer's/Dementia Lung Health Maternal and Child Health	On an annual basis, the Emergency Departments at NorthShore had approximately <b>127,000</b> patient visits.
The <b>Dental Center</b> plans to continue to provide primary care dental services and special consultations for medically underserved adult patients, pre-screenings for cardiovascular patients, management for oral complications in oncology patients and refractory dental problems.	Access and Coordination of Care Chronic Disease Risk Factors Cancer Diabetes Oral Health		Annually, the Dental Center served approximately <b>4,600</b> underserved individuals.
The <b>Cardiovascular Center</b> plans to continue to provide comprehensive cardiology services, which has a combined expertise of cardiologists and cardiac surgeons working together to develop treatment plans designed to provide patients with exceptional heart care including cardiac imaging, cardiovascular surgery, clinical cardiology, electrophysiology, heart failure, interventional cardiology and a women's heart program.	Access and Coordination of Care Chronic Disease Risk Factors Cardiovascular Disease/Stroke		NorthShore hospitals had an average of <b>134,000</b> cardiology procedures each year including open- heart surgeries, coronary interventions, echocardiograms, and stress tests.

Initiative	Community Health Need Assessed	Outcomes/Individuals Served
The <b>Primary Stroke Center</b> follows national standards and guidelines that include an Acute Stroke Team for rapid diagnosis and treatment. A team of neurologists plans to staff the center 24 hours a day, 7 days a week.	Access and Coordination of Care Chronic Disease Risk Factors Cardiovascular Disease/Stroke	NorthShore continues to maintain Primary Stroke Centers at each hospital with an Acute Stroke Team available 24 hours a day, seven days a week, for rapid diagnosis and treatment.
The <b>Kellogg Cancer Center</b> is a cancer treatment center that plans to continue offering comprehensive, compassionate cancer care and treatments for oncology patients and their families. Our collaborative cancer treatment model focuses on each patient's individual needs, providing medical, surgical, radiation, psychological and emotional care.	Access and Coordination of Care Cancer	The Kellogg Cancer Centers at Evanston, Glenbrook, and Highland Park Hospitals had an average of <b>84,000</b> patient visits each year.
The <b>Gastroenterology (GI) Department</b> plans to continue to provide a full complement of services including early diagnosis and prevention of colorectal, esophageal, pancreatic cancer, Inflammatory Bowel Disease and other GI conditions.	Access and Coordination of Care Cancer	NorthShore hospitals had an average of <b>43,000</b> GI procedures each year including colonoscopies, endoscopies, and advanced therapeutics.
The <b>Division of Pulmonary, Allergy and Critical Care</b> <b>Medicine</b> plans to continue to provide consultative services, diagnosis, and treatment of all aspects of lung disease in adults including allergy, asthma, lung cancer, bronchiectasis, COPD, cystic fibrosis, pulmonary fibrosis, persistent cough, shortness of breath, lung infections, and other diseases of the lung.	Access and Coordination of Care Chronic Disease Risk Factors Cancer Lung Health	The NorthShore Division of Pulmonary, Allergy, and Critical Care had an average of <b>20,000</b> patient visits each year.
The <b>Division of Endocrinology, Diabetes and</b> <b>Metabolism</b> plans to continue to provide consultative services, diagnosis and management of diseases of the endocrine system. The program offers a multidisciplinary approach to diabetes, gestational diabetes and those requiring insulin pumps. The staff consists of physicians, nurses, dietitians and certified diabetes educators who work together for diabetes management.	Access and Coordination of Care Chronic Disease Risk Factors Diabetes	The NorthShore Division of Endocrinology, Diabetes and Metabolism had an average of <b>24,000</b> patient visits each year.
The <b>Center for Brain Health at NorthShore</b> <b>Neurological Institute</b> plans to continue to provide therapies to slow brain aging to reduce the risk for Alzheimer's disease and other aging brain disorders include medical, physical, cognitive, dietary and integrative approaches.	Access and Coordination of Care Alzheimer's/Dementia	NorthShore Neurological Institute had an average of <b>116,000</b> patient visits each year.

Initiative	Community Health Need Assessed	Outcomes/Individuals Served
The <b>Maternal Health</b> department at Evanston Hospital offers comfortable, high-tech birthing facilities. Evanston Hospital also serves as a Regional Perinatal Network hospital for northeastern Illinois. Both high-risk mothers and high-risk babies are transferred to Evanston Hospital for access to the latest technology and highly trained staff.	Access and Coordination of Care Maternal and Child Health	NorthShore Maternal Health Department saw an average of <b>43,000</b> patients per year.
The Infant Special Care Unit (ISCU) at Evanston Hospital provides services to families whose babies are born prematurely or with medical complications. The ISCU is a designated level three nursery, the highest designation for nurseries, where neonatologists oversee a baby's care 24 hours a day. The ISCU uses innovative technology to care for infants with conditions ranging from extreme prematurity to complex genetic disorders. The ISCU's medical team also works in tandem with the Perinatal Family Support Center to provide emotional support and developmental guidance to parents as they adjust to parenting their babies in a complex medical environment.	Access and Coordination of Care Maternal and Child Health	NorthShore's Infant Special Care unit saw an average of <b>400</b> premature infants per year.
The <b>Pediatric Rehabilitation Clinic</b> offers a wide array of outpatient services for young patients (from birth through adolescence) with special needs. A team of licensed physical, occupational and speech therapists specializing in pediatric care provide one-on-one individualized treatment as well as group classes to help patients achieve or regain functional skills.	Access and Coordination of Care Maternal and Child Health	NorthShore's Pediatric Rehabilitation Clinic saw an average of <b>10,000</b> patients per year.

Initiative	Community Health Need Assessed	Outcomes/Individuals Served
<b>Perinatal Depression Program</b> plans to continue to identify women who are suffering from perinatal depression and offers referrals for women who may need additional help. The program screens women for perinatal depression during and after their pregnancy and offers a 24/7 crisis hotline for women and their family members who may find themselves in an emergent situation. All services are provided free of charge.	Access and Coordination of Care Behavioral Health Maternal and Child Health	The Perinatal Family Support Center responded to more than <b>600</b> annual referrals from the Perinatal Depression Program for women identified as at- risk-for perinatal mood disorder.
The <b>Perinatal Family Support Center</b> plans to continue to provide a wide array of services free of charge to women and their families experiencing challenges related to pregnancy, birth, prematurity or perinatal loss. Services are provided in both inpatient and outpatient settings and include groups, sibling tours and a literacy program in the Child and Adolescent Clinic.	Access and Coordination of Care Behavioral Health Maternal and Child Health	The Perinatal Family Support Center responded to more than <b>1,500</b> referrals annually.
<b>Child Passenger Safety &amp; Injury Prevention Services</b> plan to continue to offer certified technicians to provide one-on-one training to new parents on proper car seat placement, harness placement and infant/child safety.	Maternal and Child Health Community Request	On average, <b>30</b> child passenger safety inspections were offered on an annual basis.
<b>Interpretive Services</b> plans to continue to provide comprehensive, in-person and telephonic translation and interpretation services for patients and family members receiving medical treatment at any of the NorthShore facilities.	Community Request Access and Coordination of Care	Over the last three years, NorthShore provided <b>\$4,400,000</b> for interpretive services.
The <b>Medication Assistance Program</b> plans to continue to provide help with the cost of prescriptions for patients of the Outpatient Department (OPD).	Access and Coordination of Care Chronic Disease Risk Factors Behavioral Health Cardiovascular Disease/Stroke Cancer Diabetes Lung Health	NorthShore provided an average of <b>20,000</b> prescriptions per year to approximately <b>2,500</b> low- income patients.

Initiative	Community Healt	h Need Assessed	Outcomes/Individuals Served
NorthShore plans to continue to support <b>Healthcare</b> <b>Services</b> to patients of the Erie Evanston/Skokie Health Center, a Federally Qualified Health Center by providing primary, mental and dental care services to under and uninsured patients in the community.	Access and Coordination of Care Chronic Disease Risk Factors Behavioral Health Cardiovascular Disease/Stroke Cancer Diabetes	Oral Health Alzheimer's/Dementia Lung Health Maternal and Child Health Community Request	Nearly <b>1,400</b> Erie Evanston/Skokie Health Center clients received specialty care services at NorthShore on an annual basis.
NorthShore plans to continue to provide <b>Financial</b> <b>Support</b> to a variety of national and local non-profit organizations on behalf of Evanston Hospital that support NorthShore's mission to preserve and improve human life and to help NorthShore connect with the communities it serves. Additionally, fund allocations will be focused to those organizations who are addressing an identified health need in our communities.	Access and Coordination of Care Chronic Disease Risk Factors Behavioral Health Cardiovascular Disease/Stroke Cancer Diabetes	Oral Health Alzheimer's/Dementia Lung Health Maternal and Child Health Community Request	Over the last three years, NorthShore donated a total of <b>\$6 million</b> to an average of <b>85</b> organizations per year.
Inpatient and intensive outpatient <b>Mental Health</b> <b>Services</b> plan to continue to be offered for adults and children along a continuum of care including group, individual and family services.	Access and Coordination of Care Behavioral Health		Annually, NorthShore provides mental health services to nearly <b>45,000</b> patients. This also includes nearly <b>1,500</b> intake calls, which are patients registering for NorthShore programs. Over <b>4,000</b> emergency department crisis visits occur with an additional <b>5,700</b> crisis hotline calls.

Initiative	Community Healt	th Need Assessed	Outcomes/Individuals Served
The Bridges Early Childhood and Adolescent Program focuses on comprehensive, multidisciplinary mental health intervention and direct care to insured and uninsured children between the ages of 3 and 17 living in the Evanston community.	Care Behavioral Health		The program focused on comprehensive, multidisciplinary mental health intervention and direct care to insured and uninsured children between the ages of 3 and 17 living in the Evanston community. The Bridges team also treated children in other communities surrounding NorthShore.
LIFE: Living in the Future Cancer Survivorship Program plans to continue to provide a unique cancer survivorship program designed to create a bridge for continued care of post-treatment cancer survivors. At its cornerstone, there is a customized survivorship care plan that facilitates a dynamic partnership between the patient, the oncologist and the primary care physician.			The LIFE program provided <b>1,300</b> adaptive visits for Kellogg Cancer Center patients. Over the last three years, nearly <b>350</b> cancer survivors, family members and healthcare professionals attended survivorship education programs.
NorthShore Kellogg Cancer Center plans to continue to offer educational programs on various cancer related topics for the community at large though the <b>Understanding Cancer Lecture Series</b> .	Cancer		NorthShore Kellogg Cancer Center offered approximately eight educational programs annually. Over the last three years, nearly <b>1,200</b> individuals attended a cancer awareness program.
NorthShore plans to continue to offer educational programs on various heart related topics to the community at large through the <b>Understanding Your Heart Lecture Series</b> .	Chronic Disease Risk Factors Cardiovascular Disease/Stroke		NorthShore offered approximately three educational programs annually. Over the last three years, more than <b>350</b> individuals attended a heart health awareness program.
Health Education Programs plan to continue to be offered at Evanston Hospital.	Chronic Disease Risk Factors Behavioral Health Cardiovascular Disease/Stroke Cancer Diabetes	Oral Health Alzheimer's/Dementia Lung Health Maternal and Child Health Community Request	NorthShore provided and average of <b>400</b> health education programs in its service area to nearly <b>9,500</b> individuals per year.
Experts from Evanston Hospital plan to continue to be available to provide <b>Speaking Engagements</b> to organizations throughout the NorthShore service area. Presentations range from health related topics to issues relevant to communities and hospitals.	Access and Coordination of Care Chronic Disease Risk Factors Behavioral Health Cardiovascular Disease/Stroke Cancer Diabetes	Oral Health Alzheimer's/Dementia Lung Health Maternal and Child Health Community Request	NorthShore provided an average of <b>100</b> speaking engagements in its service area to nearly <b>4,800</b> individuals per year.

Initiative	Community Healt	h Need Assessed	Outcomes/Individuals Served
Staff members, from Evanston Hospital, plan to continue to participate in community <b>Health Fairs</b> throughout the year.	Access and Coordination of Care Chronic Disease Risk Factors Behavioral Health Cardiovascular Disease/Stroke Cancer Diabetes	Oral Health Lung Health Maternal and Child Health Community Request	NorthShore participated in an average of <b>20</b> health fairs per year.
<b>Health Screenings</b> plan to continue to be offered at Evanston Hospital, as well as by community request.	Chronic Disease Risk Factors Cardiovascular Disease/Stroke Cancer Diabetes Community Request		NorthShore provided on average <b>200</b> health screenings in its service area to nearly <b>3,300</b> individuals per year.
Throughout the year, we plan to continue to identify and address health needs through <b>Employee Volunteerism</b> opportunities, collaborating with diverse local community agencies to become involved in civic and social service organizations by helping to further their programs and initiatives.	Access and Coordination of Care Chronic Disease Risk Factors Behavioral Health Cardiovascular Disease/Stroke Cancer Diabetes	Oral Health Alzheimer's/Dementia Lung Health Maternal and Child Health Community Request	NorthShore employees volunteer to carry out community service projects that met community needs and promoted goodwill. Countless charitable organizations and schools benefited from the generosity and hard work of NorthShore volunteers.
<b>Rethink Your Drink</b> is a public education campaign to increase public awareness about the negative health impact of consuming sugar-sweetened beverages. NorthShore is a financial sponsor and program partner with the City of Evanston's Public Health Department in the campaign's planning, implementation and measurement.	Chronic Disease Risk Factors Cardiovascular Disease/Stroke Diabetes Maternal and Child Health Community Request		A NorthShore physician was available to conduct lessons and provide staff training on the health impact of sugar-sweetened beverages. Additionally, NorthShore purchased filtered water bottle refilling stations at Willard and Chute Elementary schools.
<b>Evanston Township High School Health Center</b> is a school-based health clinic, funded and staffed by NorthShore. NorthShore plans to continue providing physical exams, immunizations, treatment of acute and chronic illnesses, individual counseling, health education, gynecological care and support groups to students whose parents allow them to enroll in the health center.	Access and Coordination of Care Chronic Disease Risk Factors Behavioral Health Cardiovascular Disease/Stroke Diabetes Lung Health Community Request		An average of <b>900</b> ETHS students made <b>3,300</b> visits to the Health Center annually.

Initiative	Community Health Need Assessed	Outcomes/Individuals Served
<b>Evanston Township High School Health Center</b> <b>Wellkits</b> program is a clinic-based, healthy weight program at the school-based health center at Evanston Township High School. A NorthShore physician manages the program and dedicates at least five hours of work per week. The program is based upon six evidence-based goals that improve weight and overall health. Overweight and obese students are identified by clinic and school staff and asked to participate in the program.	Access and Coordination of Care Chronic Disease Risk Factors Cardiovascular Disease/Stroke Diabetes	An estimated <b>400</b> students per year participate in the program. Additionally, a NorthShore physician collaborates with the physical education department to adopt components of Wellkits into the freshman curriculum of approximately <b>45</b> students.
NorthShore plans to continue to provide a <b>Nurse</b> <b>Practitioner at Evanston/Skokie School District 65</b> to provide specific health care services one day per week for the students. The nurse makes in-school visits in addition to seeing students at the Evanston Township High School Health Center.	Access and Coordination of Care Chronic Disease Risk Factors Behavioral Health Cardiovascular Disease/Stroke Diabetes Community Request	Over a three-year period, the nurse made an average of <b>100</b> student visits per year.
<b>Connections for Pregnant &amp; Parenting Teens</b> plans to continue to partner with a consortium of agencies to network and share resources to provide education and assistance to pregnant and parenting teens.	Access and Coordination of Care Behavioral Health Maternal and Child Health	NorthShore provided services to nearly <b>70</b> teenagers and their families on an annual basis.
NorthShore plans to continue collaborating with the <b>Cancer Wellness Center, Northbrook</b> by providing both financial and staff support for programs and services that address the needs of cancer patients, cancer survivors, family members and caregivers.	Access and Coordination of Care Behavioral Health Cancer	Annually, NorthShore Kellogg Cancer Center offered <b>16</b> educational programs to Cancer Wellness clients.

The table below lists the initiatives based out of the Glenbrook Hospital campus, which addressed the health needs identified in the NorthShore 2015 CHNA.

- 1. Initiatives identified by named hospital are managed from that site
- 2. Corporate/System initiatives are applied to all four NorthShore hospitals
- 3. Financial contributions to community organizations correlate as indirect impact to identified community health needs

Initiative	Community Healt	h Need Assessed	Outcomes/Individuals Served
<b>Emergency Departments</b> within NorthShore are staffed 24/7 with physicians, nurses and technicians who are trained to respond to medical emergencies. Glenbrook Hospital plans to continue to provide Level 2 trauma services.	Access and Coordination of Care Chronic Disease Risk Factors Behavioral Health Cardiovascular Disease/Stroke Cancer	Diabetes Oral Health Alzheimer's/Dementia Lung Health Maternal and Child Health	On an annual basis, the Emergency Departments at NorthShore had approximately <b>127,000</b> patient visits.
Glenbrook Hospital plans to continue to provide comprehensive care for people of all ages and serves as a training site for Family Medicine resident physicians and medical students from University of Chicago Pritzker School of Medicine at the <b>Family Care Center at</b> <b>Glenbrook Hospital</b> .	Access and Coordination of Care Chronic Disease Risk Factors Behavioral Health Cardiovascular Disease/Stroke Cancer	Diabetes Alzheimer's/Dementia Lung Health Maternal and Child Health Community Request	Annually, <b>18</b> residents and fellows were trained through the Family Care Center.
The <b>Cardiovascular Center</b> plans to continue to provide comprehensive cardiology services, which has a combined expertise of cardiologists and cardiac surgeons working together to develop treatment plans designed to provide patients with exceptional heart care including cardiac imaging, cardiovascular surgery, clinical cardiology, electrophysiology, heart failure, interventional cardiology and a women's heart program.	Access and Coordination of Care Chronic Disease Risk Factors Cardiovascular Disease/Stroke		NorthShore hospitals had an average of <b>134,000</b> cardiology procedures each year including open-heart surgeries, coronary interventions, echocardiograms, and stress tests.
The <b>Primary Stroke Center</b> follows national standards and guidelines that include an Acute Stroke Team for rapid diagnosis and treatment. A team of neurologists plans to staff the center 24 hours a day, 7 days a week.	Access and Coordination of Care Chronic Disease Risk Factors Cardiovascular Disease/Stroke		NorthShore continues to maintain Primary Stroke Centers at each hospital with an Acute Stroke Team available 24 hours a day, seven days a week, for rapid diagnosis and treatment.

Initiative	Community Health Need Assessed	Outcomes/Individuals Served
The <b>Kellogg Cancer Center</b> is a cancer treatment center that plans to continue offering comprehensive, compassionate cancer care and treatments for oncology patients and their families. Our collaborative cancer treatment model focuses on each patient's individual needs, providing medical, surgical, radiation, psychological and emotional care.	Access and Coordination of Care Cancer	The Kellogg Cancer Centers at Evanston, Glenbrook, and Highland Park Hospitals had an average of <b>84,000</b> patient visits each year.
The <b>Gastroenterology (GI) Department</b> plans to continue to provide a full complement of services including early diagnosis and prevention of colorectal, esophageal, pancreatic cancer, Inflammatory Bowel Disease and other GI conditions.	Access and Coordination of Care Cancer	NorthShore hospitals had an average of <b>43,000</b> GI procedures each year including colonoscopies, endoscopies, and advanced therapeutics.
The <b>Division of Pulmonary, Allergy and Critical Care</b> <b>Medicine</b> plans to continue to provide consultative services, diagnosis, and treatment of all aspects of lung disease in adults including allergy, asthma, lung cancer, bronchiectasis, COPD, cystic fibrosis, pulmonary fibrosis, persistent cough, shortness of breath, lung infections, and other diseases of the lung.	Access and Coordination of Care Chronic Disease Risk Factors Cancer Lung Health	The NorthShore Division of Pulmonary, Allergy, and Critical Care had an average of <b>20,000</b> patient visits each year.
The <b>Division of Endocrinology, Diabetes and</b> <b>Metabolism</b> plans to continue to provide consultative services, diagnosis and management of diseases of the endocrine system. The program offers a multidisciplinary approach to diabetes, gestational diabetes and those requiring insulin pumps. The staff consists of physicians, nurses, dietitians and certified diabetes educators who work together for diabetes management.	Access and Coordination of Care Chronic Disease Risk Factors Diabetes	The NorthShore Division of Endocrinology, Diabetes and Metabolism had an average of <b>24,000</b> patient visits each year.
The <b>Center for Brain Health at NorthShore</b> <b>Neurological Institute</b> plans to continue to provide therapies to slow brain aging to reduce the risk for Alzheimer's disease and other aging brain disorders include medical, physical, cognitive, dietary and integrative approaches.	Access and Coordination of Care Alzheimer's/Dementia	NorthShore Neurological Institute had an average of <b>116,000</b> patient visits each year.

Initiative	Community Healt	h Need Assessed	Outcomes/Individuals Served
The <b>Pediatric Rehabilitation Clinic</b> offers a wide array of outpatient services for young patients (from birth through adolescence) with special needs. A team of licensed physical, occupational and speech therapists specializing in pediatric care provide one-on-one individualized treatment as well as group classes to help patients achieve or regain functional skills.	Access and Coordination of Care Maternal and Child Health		NorthShore's Pediatric Rehabilitation Clinic saw an average of <b>10,000</b> patients per year.
<b>Perinatal Depression Program</b> plans to continue to identify women who are suffering from perinatal depression and offers referrals for women who may need additional help. The program screens women for perinatal depression during and after their pregnancy and offers a 24/7 crisis hotline for women and their family members who may find themselves in an emergent situation. All services are provided free of charge.	Access and Coordination of Care Behavioral Health Maternal and Child Health	·	The Perinatal Family Support Center responded to more than <b>600</b> annual referrals from the Perinatal Depression Program for women identified as at-risk-for perinatal mood disorder.
<b>Interpretive Services</b> plans to continue to provide comprehensive, in-person and telephonic translation and interpretation services for patients and family members receiving medical treatment at any of the NorthShore facilities.	Access and Coordination of Care Community Request		NorthShore provided <b>\$4,400,000</b> for interpretive services.
NorthShore plans to continue to provide <b>Financial</b> <b>Support</b> to a variety of national and local non-profit organizations on behalf of Evanston Hospital that support NorthShore's mission to preserve and improve human life and to help NorthShore connect with the communities it serves. Additionally, fund allocations will be focused to those organizations who are addressing an identified health need in our communities.	Access and Coordination of Care Chronic Disease Risk Factors Behavioral Health Cardiovascular Disease/Stroke Cancer	Diabetes Oral Health Alzheimer's/Dementia Lung Health Maternal and Child Health Community Request	Over the last three years, NorthShore donated a total of <b>\$6 million</b> to an average of <b>85</b> organizations per year.
The <b>Eye and Vision Center</b> plans to continue to host ophthalmology clinics for medically underserved clients referred through the Community Health Center at Evanston Hospital, providing a spectrum of pediatric and adult vision services.	Access and Coordination of Care		The Eye & Vision Center on average treats <b>850</b> medically underserved patients per year.

Initiative	Community Healt	th Need Assessed	Outcomes/Individuals Served
LIFE: Living in the Future Cancer Survivorship Program plans to continue to provide a unique cancer survivorship program designed to create a bridge for continued care of post-treatment cancer survivors. At its cornerstone, there is a customized survivorship care plan that facilitates a dynamic partnership between the patient, the oncologist and the primary care physician.	Cancer		The LIFE program provided <b>1,300</b> adaptive visits for Kellogg Cancer Center patients. Over the last three years, nearly <b>350</b> cancer survivors, family members and healthcare professionals attended survivorship education programs.
NorthShore Kellogg Cancer Center plans to continue to offer educational programs on various cancer related topics for the community at large though the <b>Understanding Cancer Lecture Series</b> .	Cancer		NorthShore Kellogg Cancer Center offered approximately eight educational programs annually. Over the last three years, nearly <b>1,200</b> individuals attended a cancer awareness program.
NorthShore plans to continue to offer educational programs on various heart related topics to the community at large through the <b>Understanding Your Heart Lecture Series</b> .	Chronic Disease Risk Factors Cardiovascular Disease/Stroke	-	NorthShore offered approximately three educational programs annually. Over the last three years, more than <b>350</b> individuals attended a heart health awareness program.
<b>Health Education Programs</b> plan to continue to be offered at Glenbrook Hospital.	Chronic Disease Risk Factors Behavioral Health Cardiovascular Disease/Stroke Cancer	Diabetes Oral Health Alzheimer's/Dementia Lung Health Maternal and Child Health Community Request	NorthShore provided and average of <b>400</b> health education programs in its service area to nearly <b>9,500</b> individuals per year.
Experts from Glenbrook Hospital plan to continue to be available to provide <b>Speaking Engagements</b> to organizations throughout the NorthShore service area. Presentations range from health related topics to issues relevant to communities and hospitals.	Access and Coordination of Care Chronic Disease Risk Factors Behavioral Health Cardiovascular Disease/Stroke Cancer	Diabetes Oral Health Alzheimer's/Dementia Lung Health Maternal and Child Health Community Request	NorthShore provided an average of <b>100</b> speaking engagements in its service area to nearly <b>4,800</b> individuals per year.

Initiative	Community Healt	h Need Assessed	Outcomes/Individuals Served
Staff members, from Glenbrook Hospital, plan to continue to participate in community <b>Health Fairs</b> throughout the year.	Access and Coordination of Care Chronic Disease Risk Factors Behavioral Health Cardiovascular Disease/Stroke Cancer	Diabetes Oral Health Lung Health Maternal and Child Health Community Request	NorthShore participated in an average of <b>20</b> health fairs per year.
<b>Health Screenings</b> plan to continue to be offered at Glenbrook Hospital, as well as by community request.	Chronic Disease Risk Factors Cardiovascular Disease/Stroke Cancer Community Request		NorthShore provided on average <b>200</b> health screenings in its service area to nearly <b>3,300</b> individuals per year.
Glenbrook Hospital plans to continue to offer <b>Access to</b> <b>Care Program</b> through the Family Care Center (Residency Program in Family Medicine) providing immediate access to care to all Glenbrook South High School students, especially reaching out to those without access to primary care services. Back-to-school physicals are also provided to students in need at the start of the school year.	Access and Coordination of Care Chronic Disease Risk Factors Cardiovascular Disease/Stroke Cancer Diabetes Community Request		Glenbrook Hospital provided immediate access to care to Glenbrook South High School students, especially reaching out to those without access to primary care services.
Throughout the year, we plan to continue to identify and address health needs through <b>Employee Volunteerism</b> opportunities, collaborating with diverse local community agencies to become involved in civic and social service organizations by helping to further their programs and initiatives.	Access and Coordination of Care Chronic Disease Risk Factors Behavioral Health Cardiovascular Disease/Stroke Cancer	Diabetes Oral Health Alzheimer's/Dementia Lung Health Maternal and Child Health Community Request	NorthShore employees volunteer to carry out community service projects that met community needs and promoted goodwill. Countless charitable organizations and schools benefited from the generosity and hard work of NorthShore volunteers.
NorthShore plans to continue collaborating with the <b>Cancer Wellness Center, Northbrook</b> by providing both financial and staff support for programs and services that address the needs of cancer patients, cancer survivors, family members and caregivers.	Access and Coordination of Care Behavioral Health Cancer		Annually, NorthShore Kellogg Cancer Center offered <b>16</b> educational programs to Cancer Wellness clients.

The table below lists the initiatives based out of the Highland Park Hospital campus, which addressed the health needs identified in the NorthShore 2015 CHNA.

- 1. Initiatives identified by named hospital are managed from that site
- 2. Corporate/System initiatives are applied to all four NorthShore hospitals
- 3. Financial contributions to community organizations correlate as indirect impact to identified community health needs

Initiative	Community Healt	h Need Assessed	Outcomes/Individuals Served
<b>Emergency Departments</b> within NorthShore are staffed 24/7 with physicians, nurses and technicians who are trained to respond to medical emergencies. Highland Park Hospital plans to continue to provide Level 2 trauma services.	Access and Coordination of Care Chronic Disease Risk Factors Behavioral Health Cardiovascular Disease/Stroke Cancer	Diabetes Oral Health Alzheimer's/Dementia Lung Health Maternal and Child Health	On an annual basis, the Emergency Departments at NorthShore had approximately <b>127,000</b> patient visits.
Highland Park Hospital's Emergency Department maintains a program to support <b>care for sexual assault</b> patients in the ED. The ED RNs receive specialized education and training and provide survivors of sexual assault with comprehensive medical-forensic care.	Access and Coordination of Care Behavioral Health Community Request		Highland Park Hospital currently has three nurses certified as nurse examiners working in the emergency department, each of whom completed <b>80</b> hours of training in addition to annual continuing education. On average, <b>20</b> individuals receive care by nurse examiners per year.
<b>Be Well Lake County</b> , a collaboration between Highland Park Hospital and Lake County Health Department and Community Health Center, plans to continue to provide greater access for services for the underserved diabetes population in Lake County.	Access and Coordination of Care Chronic Disease Risk Factors Cardiovascular Disease/Stroke Cancer Diabetes Oral Health		As of fiscal year 2018, more than <b>1,100</b> patients are enrolled in Be Well Lake County.
The <b>Cardiovascular Center</b> plans to continue to provide comprehensive cardiology services, which has a combined expertise of cardiologists and cardiac surgeons working together to develop treatment plans designed to provide patients with exceptional heart care including cardiac imaging, cardiovascular surgery, clinical cardiology, electrophysiology, heart failure, interventional cardiology and a women's heart program.	Access and Coordination of Care Chronic Disease Risk Factors Cardiovascular Disease/Stroke		NorthShore hospitals had an average of <b>134,000</b> cardiology procedures each year including open-heart surgeries, coronary interventions, echocardiograms, and stress tests.

Initiative	Community Health Need Assessed	Outcomes/Individuals Served
The <b>Primary Stroke Center</b> follows national standards and guidelines that include an Acute Stroke Team for rapid diagnosis and treatment. A team of neurologists plans to staff the center 24 hours a day, 7 days a week.	Access and Coordination of Care Chronic Disease Risk Factors Cardiovascular Disease/Stroke	NorthShore continues to maintain Primary Stroke Centers at each hospital with an Acute Stroke Team available 24 hours a day, seven days a week, for rapid diagnosis and treatment.
The <b>Kellogg Cancer Center</b> is a cancer treatment center that plans to continue offering comprehensive, compassionate cancer care and treatments for oncology patients and their families. Our collaborative cancer treatment model focuses on each patient's individual needs, providing medical, surgical, radiation, psychological and emotional care.	Access and Coordination of Care Cancer	The Kellogg Cancer Centers at Evanston, Glenbrook, and Highland Park Hospitals had an average of <b>84,000</b> patient visits each year.
LIFE: Living in the Future Cancer Survivorship Program plans to continue to provide a unique cancer survivorship program designed to create a bridge for continued care of post-treatment cancer survivors. At its cornerstone, there is a customized survivorship care plan that facilitates a dynamic partnership between the patient, the oncologist and the primary care physician.	Cancer	The LIFE program provided <b>1,300</b> adaptive visits for Kellogg Cancer Center patients. Over the last three years, nearly <b>350</b> cancer survivors, family members and healthcare professionals attended survivorship education programs.
The <b>Gastroenterology (GI) Department</b> plans to continue to provide a full complement of services including early diagnosis and prevention of colorectal, esophageal, pancreatic cancer, Inflammatory Bowel Disease and other GI conditions.	Access and Coordination of Care Cancer	NorthShore hospitals had an average of <b>43,000</b> GI procedures each year including colonoscopies, endoscopies, and advanced therapeutics.
The <b>Division of Pulmonary, Allergy and Critical Care</b> <b>Medicine</b> plans to continue to provide consultative services, diagnosis, and treatment of all aspects of lung disease in adults including allergy, asthma, lung cancer, bronchiectasis, COPD, cystic fibrosis, pulmonary fibrosis, persistent cough, shortness of breath, lung infections, and other diseases of the lung.	Access and Coordination of Care Chronic Disease Risk Factors Cancer Lung Health	The NorthShore Division of Pulmonary, Allergy, and Critical Care had an average of <b>20,000</b> patient visits each year.

Initiative	Community Health Need Assessed	Outcomes/Individuals Served
The <b>Division of Endocrinology, Diabetes and</b> <b>Metabolism</b> plans to continue to provide consultative services, diagnosis and management of diseases of the endocrine system. The program offers a multidisciplinary approach to diabetes, gestational diabetes and those requiring insulin pumps. The staff consists of physicians, nurses, dietitians and certified diabetes educators who work together for diabetes management.	Access and Coordination of Care Chronic Disease Risk Factors Diabetes	The NorthShore Division of Endocrinology, Diabetes and Metabolism had an average of <b>24,000</b> patient visits each year.
The <b>Center for Brain Health at NorthShore</b> <b>Neurological Institute</b> plans to continue to provide therapies to slow brain aging to reduce the risk for Alzheimer's disease and other aging brain disorders include medical, physical, cognitive, dietary and integrative approaches.	Access and Coordination of Care Alzheimer's/Dementia	NorthShore Neurological Institute had an average of <b>116,000</b> patient visits each year.
The <b>Family Birthing Center</b> at Highland Park is committed to providing the best in family care and strives to provide individualized care for each family. The Center's state-of-the-art birthing center rooms were designed to achieve the labor-delivery-recovery- postpartum or single-room care experience with the latest technology.	Access and Coordination of Care Behavioral Health Maternal and Child Health	The Family Birthing Center saw an average of <b>3,400</b> patients a year.
The <b>Pediatric Rehabilitation Clinic</b> offers a wide array of outpatient services for young patients (from birth through adolescence) with special needs. A team of licensed physical, occupational and speech therapists specializing in pediatric care provide one-on-one individualized treatment as well as group classes to help patients achieve or regain functional skills.	Access and Coordination of Care Maternal and Child Health	NorthShore's Pediatric Rehabilitation Clinic saw an average of <b>10,000</b> patients per year.
<b>Perinatal Depression Program</b> plans to continue to identify women who are suffering from perinatal depression and offers referrals for women who may need additional help. The program screens women for perinatal depression during and after their pregnancy and offers a 24/7 crisis hotline for women and their family members who may find themselves in an emergent situation. All services are provided free of charge.	Access and Coordination of Care Behavioral Health Maternal and Child Health	The Perinatal Family Support Center responded to more than <b>600</b> annual referrals from the Perinatal Depression Program for women identified as at-risk-for perinatal mood disorder.

Initiative	Community Healt	h Need Assessed	Outcomes/Individuals Served
Child Passenger Safety & Injury Prevention Services plan to continue to offer certified technicians to provide one-on-one training to new parents on proper car seat placement, harness placement and infant/child safety.	Maternal and Child Health Community Request		On average, <b>30</b> child passenger safety inspections were offered on an annual basis.
<b>Interpretive Services</b> plans to continue to provide comprehensive, in-person and telephonic translation and interpretation services for patients and family members receiving medical treatment at any of the NorthShore facilities.	Access and Coordination of Care Community Request		Over the last three years, NorthShore provided <b>\$4,400,000</b> for interpretive services.
NorthShore plans to continue to provide <b>Financial</b> <b>Support</b> to a variety of national and local non-profit organizations on behalf of Evanston Hospital that support NorthShore's mission to preserve and improve human life and to help NorthShore connect with the communities it serves. Additionally, fund allocations will be focused to those organizations who are addressing an identified health need in our communities.	Access and Coordination of Care Chronic Disease Risk Factors Behavioral Health Cardiovascular Disease/Stroke Cancer	Diabetes Oral Health Alzheimer's/Dementia Lung Health Maternal and Child Health Community Request	Over the last three years, NorthShore donated a total of <b>\$6 million</b> to an average of <b>85</b> organizations per year.
Inpatient and intensive outpatient <b>Mental Health Services</b> plan to continue to be offered for adults and children along a continuum of care including group, individual and family services.	Access and Coordination of Care Behavioral Health		Annually, NorthShore provides mental health services to nearly <b>45,000</b> patients. This also includes nearly <b>1,500</b> intake calls, which are patients registering for NorthShore programs. Over <b>4,000</b> emergency department crisis visits occur with an additional <b>5,700</b> crisis hotline calls.
NorthShore Kellogg Cancer Center plans to continue to offer educational programs on various cancer related topics for the community at large though the <b>Understanding Cancer Lecture Series</b> .	Cancer		NorthShore Kellogg Cancer Center offered approximately eight educational programs annually. Over the last three years, nearly <b>1,200</b> individuals attended a cancer awareness program.
NorthShore plans to continue to offer educational programs on various heart related topics to the community at large through the <b>Understanding Your Heart Lecture Series</b> .	Chronic Disease Risk Factors Cardiovascular Disease/Stroke		NorthShore offered approximately three educational programs annually. Over the last three years, more than <b>350</b> individuals attended a heart health awareness program.
<b>Health Education Programs</b> plan to continue to be offered at Highland Park Hospital.	Chronic Disease Risk Factors Behavioral Health Cardiovascular Disease/Stroke Cancer	Diabetes Oral Health Alzheimer's/Dementia Lung Health Maternal and Child Health Community Request	NorthShore provided and average of <b>400</b> health education programs in its service area to nearly <b>9,500</b> individuals per year.

Initiative	Community Healt	th Need Assessed	Outcomes/Individuals Served
Experts from Highland Park Hospital plan to continue to be available to provide <b>Speaking Engagements</b> to organizations throughout the NorthShore service area. Presentations range from health related topics to issues relevant to communities and hospitals.	Access and Coordination of Care Chronic Disease Risk Factors Behavioral Health Cardiovascular Disease/Stroke Cancer	Diabetes Oral Health Alzheimer's/Dementia Lung Health Maternal and Child Health Community Request	NorthShore provided an average of <b>100</b> speaking engagements in its service area to nearly <b>4,800</b> individuals per year.
Staff members, from Highland Park Hospital, plan to continue to participate in community <b>Health Fairs</b> throughout the year.	Access and Coordination of Care Chronic Disease Risk Factors Behavioral Health Cardiovascular Disease/Stroke Cancer	Diabetes Oral Health Lung Health Maternal and Child Health Community Request	NorthShore participated in an average of <b>20</b> health fairs per year.
<b>Health Screenings</b> plan to continue to be offered at Highland Park Hospital, as well as by community request.	Chronic Disease Risk Factors Cardiovascular Disease/Stroke Cancer Diabetes Community Request		NorthShore provided on average <b>200</b> health screenings in its service area to nearly <b>3,300</b> individuals per year.
Throughout the year, we plan to continue to identify and address health needs through <b>Employee Volunteerism</b> opportunities, collaborating with diverse local community agencies to become involved in civic and social service organizations by helping to further their programs and initiatives.	Access and Coordination of Care Chronic Disease Risk Factors Behavioral Health Cardiovascular Disease/Stroke Cancer	Diabetes Oral Health Alzheimer's/Dementia Lung Health Maternal and Child Health Community Request	NorthShore employees volunteer to carry out community service projects that met community needs and promoted goodwill. Countless charitable organizations and schools benefited from the generosity and hard work of NorthShore volunteers.
NorthShore plans to continue collaborating with the <b>Cancer Wellness Center, Northbrook</b> by providing both financial and staff support for programs and services that address the needs of cancer patients, cancer survivors, family members and caregivers.	Access and Coordination of Care Behavioral Health Cancer		Annually, NorthShore Kellogg Cancer Center offered <b>16</b> educational programs to Cancer Wellness clients.

The table below lists the initiatives based out of the Skokie Hospital campus, which addressed the health needs identified in the NorthShore 2015 CHNA.

- 1. Initiatives identified by named hospital are managed from that site
- 2. Corporate/System initiatives are applied to all four NorthShore hospitals
- 3. Financial contributions to community organizations correlate as indirect impact to identified community health needs

Initiative	Community Health Need Assesse	sed	Outcomes/Individuals Served
<b>Emergency Departments</b> within NorthShore are staffed 24/7 with physicians, nurses and technicians who are trained to respond to medical emergencies. Skokie Hospital plans to continue to provide Level 2 trauma services.	Care Oral Chronic Disease Risk Alzhe Factors Lung	betes I Health heimer's/Dementia Ig Health lernal and Child Health	On an annual basis, the Emergency Departments at NorthShore had approximately <b>127,000</b> patient visits.
The <b>Cardiovascular Center</b> plans to continue to provide comprehensive cardiology services, which has a combined expertise of cardiologists and cardiac surgeons working together to develop treatment plans designed to provide patients with exceptional heart care including cardiac imaging, cardiovascular surgery, clinical cardiology, electrophysiology, heart failure, interventional cardiology and a women's heart program.	Access and Coordination of Care Chronic Disease Risk Factors Cardiovascular Disease/Stroke		NorthShore hospitals had an average of <b>134,000</b> cardiology procedures each year including open-heart surgeries, coronary interventions, echocardiograms, and stress tests.
The <b>Primary Stroke Center</b> follows national standards and guidelines that include an Acute Stroke Team for rapid diagnosis and treatment. A team of neurologists plans to staff the center 24 hours a day, 7 days a week.	Access and Coordination of Care Chronic Disease Risk Factors Cardiovascular Disease/Stroke		NorthShore continues to maintain Primary Stroke Centers at each hospital with an Acute Stroke Team available 24 hours a day, seven days a week, for rapid diagnosis and treatment.
The <b>Gastroenterology (GI) Department</b> plans to continue to provide a full complement of services including early diagnosis and prevention of colorectal, esophageal, pancreatic cancer, Inflammatory Bowel Disease and other GI conditions.	Access and Coordination of Care Cancer		NorthShore hospitals had an average of <b>43,000</b> GI procedures each year including colonoscopies, endoscopies, and advanced therapeutics.

Initiative	Community Health Need Assessed	Outcomes/Individuals Served
The <b>Division of Pulmonary, Allergy and Critical Care</b> <b>Medicine</b> plans to continue to provide consultative services, diagnosis, and treatment of all aspects of lung disease in adults including allergy, asthma, lung cancer, bronchiectasis, COPD, cystic fibrosis, pulmonary fibrosis, persistent cough, shortness of breath, lung infections, and other diseases of the lung.	Access and Coordination of Care Chronic Disease Risk Factors Cancer Lung Health	The NorthShore Division of Pulmonary, Allergy, and Critical Care had an average of <b>20,000</b> patient visits each year.
The <b>Division of Endocrinology, Diabetes and</b> <b>Metabolism</b> plans to continue to provide consultative services, diagnosis and management of diseases of the endocrine system. The program offers a multidisciplinary approach to diabetes, gestational diabetes and those requiring insulin pumps. The staff consists of physicians, nurses, dietitians and certified diabetes educators who work together for diabetes management.	Access and Coordination of Care Chronic Disease Risk Factors Diabetes	The NorthShore Division of Endocrinology, Diabetes and Metabolism had an average of <b>24,000</b> patient visits each year.
The <b>Center for Brain Health at NorthShore</b> <b>Neurological Institute</b> plans to continue to provide therapies to slow brain aging to reduce the risk for Alzheimer's disease and other aging brain disorders include medical, physical, cognitive, dietary and integrative approaches.	Access and Coordination of Care Alzheimer's/Dementia	NorthShore Neurological Institute had an average of <b>116,000</b> patient visits each year.
The <b>Pediatric Rehabilitation Clinic</b> offers a wide array of outpatient services for young patients (from birth through adolescence) with special needs. A team of licensed physical, occupational and speech therapists specializing in pediatric care provide one-on-one individualized treatment as well as group classes to help patients achieve or regain functional skills.	Access and Coordination of Care Maternal and Child Health	NorthShore's Pediatric Rehabilitation Clinic saw an average of <b>10,000</b> patients per year.
<b>Perinatal Depression Program</b> plans to continue to identify women who are suffering from perinatal depression and offers referrals for women who may need additional help. The program screens women for perinatal depression during and after their pregnancy and offers a 24/7 crisis hotline for women and their family members who may find themselves in an emergent situation. All services are provided free of charge.	Access and Coordination of Care Behavioral Health Maternal and Child Health	The Perinatal Family Support Center responded to more than <b>600</b> annual referrals from the Perinatal Depression Program for women identified as at-risk-for perinatal mood disorder.

Initiative	Community Health Need As	ssessed	Outcomes/Individuals Served
<b>Interpretive Services</b> plans to continue to provide comprehensive, in-person and telephonic translation and interpretation services for patients and family members receiving medical treatment at any of the NorthShore facilities.	Access and Coordination of Care Community Request		Over the last three years, NorthShore provided <b>\$4,400,000</b> for interpretive services.
NorthShore plans to continue to support <b>Healthcare</b> <b>Services</b> to patients of the Erie Evanston/Skokie Health Center, a Federally Qualified Health Center by providing primary, mental and dental care services to under and uninsured patients in the community.	Access and Coordination of Care Chronic Disease Risk Factors Behavioral Health Cardiovascular Disease/Stroke Cancer	Diabetes Oral Health Alzheimer's/Dementia Lung Health Maternal and Child Health Community Request	Nearly <b>1,400</b> Erie Evanston/Skokie Health Center clients received specialty care services at NorthShore on an annual basis.
NorthShore plans to continue to provide <b>Financial</b> <b>Support</b> to a variety of national and local non-profit organizations on behalf of Evanston Hospital that support NorthShore's mission to preserve and improve human life and to help NorthShore connect with the communities it serves. Additionally, fund allocations will be focused to those organizations who are addressing an identified health need in our communities.	Access and Coordination of Care Chronic Disease Risk Factors Behavioral Health Cardiovascular Disease/Stroke Cancer	Diabetes Oral Health Alzheimer's/Dementia Lung Health Maternal and Child Health Community Request	Over the last three years, NorthShore donated a total of <b>\$6 million</b> to an average of <b>85</b> organizations per year.
The <b>Eye and Vision Center</b> plans to continue to host ophthalmology clinics for medically underserved clients referred through the Community Health Center at Evanston Hospital, providing a spectrum of pediatric and adult vision services.	Access and Coordination of Care		The Eye & Vision Center on average treats <b>850</b> medically underserved patients per year.
LIFE: Living in the Future Cancer Survivorship Program plans to continue to provide a unique cancer survivorship program designed to create a bridge for continued care of post-treatment cancer survivors. At its cornerstone, there is a customized survivorship care plan that facilitates a dynamic partnership between the patient, the oncologist and the primary care physician.	Cancer		The LIFE program provided <b>1,300</b> adaptive visits for Kellogg Cancer Center patients. Over the last three years, nearly <b>350</b> cancer survivors, family members and healthcare professionals attended survivorship education programs.

Initiative	Community Health Need As	ssessed	Outcomes/Individuals Served
NorthShore Kellogg Cancer Center plans to continue to offer educational programs on various cancer related topics for the community at large though the <b>Understanding Cancer Lecture Series</b> .	Cancer		NorthShore Kellogg Cancer Center offered approximately eight educational programs annually. Over the last three years, nearly <b>1,200</b> individuals attended a cancer awareness program.
NorthShore plans to continue to offer educational programs on various heart related topics to the community at large through the <b>Understanding Your Heart Lecture Series</b> .	Chronic Disease Risk Factors Cardiovascular Disease/Stroke		NorthShore offered approximately three educational programs annually. Over the last three years, more than <b>350</b> individuals attended a heart health awareness program.
Health Education Programs plan to continue to be offered at Skokie Hospital.	Chronic Disease Risk Factors Behavioral Health Cardiovascular Disease/Stroke Cancer	Diabetes Oral Health Alzheimer's/Dementia Lung Health Maternal and Child Health Community Request	NorthShore provided and average of <b>400</b> health education programs in its service area to nearly <b>9,500</b> individuals per year.
Experts from Skokie Hospital plan to continue to be available to provide <b>Speaking Engagements</b> to organizations throughout the NorthShore service area. Presentations range from health related topics to issues relevant to communities and hospitals.	Access and Coordination of Care Chronic Disease Risk Factors Behavioral Health Cardiovascular Disease/Stroke Cancer	Diabetes Oral Health Alzheimer's/Dementia Lung Health Maternal and Child Health Community Request	NorthShore provided an average of <b>100</b> speaking engagements in its service area to nearly <b>4,800</b> individuals per year.
Staff members, from Skokie Hospital, plan to continue to participate in community <b>Health Fairs</b> throughout the year.	Access and Coordination of Care Chronic Disease Risk Factors Behavioral Health Cardiovascular Disease/Stroke Cancer	Diabetes Oral Health Lung Health Maternal and Child Health Community Request	NorthShore participated in an average of <b>20</b> health fairs per year.
<b>Health Screenings</b> plan to continue to be offered at Skokie Hospital, as well as by community request.	Chronic Disease Risk Factors Cardiovascular Disease/Stroke Cancer Diabetes Community Request		NorthShore provided on average <b>200</b> health screenings in its service area to nearly <b>3,300</b> individuals per year.

Initiative	Community Health Need As	sessed	Outcomes/Individuals Served
Throughout the year, we plan to continue to identify and address health needs through <b>Employee Volunteerism</b> opportunities, collaborating with diverse local community agencies to become involved in civic and social service organizations by helping to further their programs and initiatives.	Access and Coordination of Care Chronic Disease Risk Factors Behavioral Health Cardiovascular Disease/Stroke Cancer	Diabetes Oral Health Alzheimer's/Dementia Lung Health Maternal and Child Health Community Request	NorthShore employees volunteer to carry out community service projects that met community needs and promoted goodwill. Countless charitable organizations and schools benefited from the generosity and hard work of NorthShore volunteers.
<b>Rethink Your Drink</b> is a public education campaign to increase public awareness about the negative health impact of consuming sugar-sweetened beverages. NorthShore is a financial sponsor and program partner with the City of Evanston's Public Health Department in the campaign's planning, implementation and measurement.	Chronic Disease Risk Factors Cardiovascular Disease/Stroke Diabetes Maternal and Child Health Community Request		A NorthShore physician was available to conduct lessons and provide staff training on the health impact of sugar- sweetened beverages. Additionally, NorthShore purchased filtered water bottle refilling stations at Willard and Chute Elementary schools.
NorthShore plans to continue collaborating with the <b>Cancer Wellness Center, Northbrook</b> by providing both financial and staff support for programs and services that address the needs of cancer patients, cancer survivors, family members and caregivers.	Access and Coordination of Care Behavioral Health Cancer		Annually, NorthShore Kellogg Cancer Center offered <b>16</b> educational programs to Cancer Wellness clients.
NorthShore plans to continue to provide a <b>Nurse</b> <b>Practitioner at Evanston/Skokie School District 65</b> to provide specific health care services one day per week for the students. The nurse makes in-school visits in addition to seeing students at the Evanston Township High School Health Center.	Access and Coordination of Care Chronic Disease Risk Factors Behavioral Health Cardiovascular Disease/Stroke Diabetes Community Request		Over a three-year period, the nurse made an average of <b>100</b> student visits per year.